

## Lake-Sumter MPO Community Advisory Committee Agenda

Date | Time: February 8, 2023 | 3 PM

Lake-Sumter MPO - Community Advisory Committee (CAC) Meeting - February 2023 Feb 8, 2023, 3:00 – 5:00 PM (America/New York)

Please join my meeting from your computer, tablet or smartphone. <u>https://meet.goto.com/980103053</u>

**You can also dial in using your phone.** Access Code: 980-103-053 United States (Toll Free): <u>1 866 899 4679</u> United States: <u>+1 (571) 317-3116</u>

Get the app now and be ready when your first meeting starts: <u>https://meet.goto.com/install</u>

FEBRUARY 8, 2023 CAC AGENDA PACKET

#### Minutes Lake-Sumter Metropolitan Planning Organization Community Advisory Committee (CAC) Meeting

Wednesday, October 12, 2022 Regular Meeting, 3:00 p.m.

1300 Citizens Blvd, Suite 175 Leesburg, Florida 34748 Phone (352) 315-0170 – Fax (352) 315-0993

### <u>OPENING</u>

Timothy Bailey called the meeting to order at 3:10 p.m. Confirmation was made of the meeting being properly noticed, and a quorum was present. Motion was made by John Komoroske to allow member virtual voting, seconded by Nicolas Hemes – motion passed 10-0.

Members Present Matthew Silbernagel Egor Emery Stuart Kramlich Greg Lewis Timothy J. Bailey John Komoroske Nicolas Hemes Vincent Niemiec Mason Allen T.J. Fish

Members Absent Jose Lopez Christopher Barnhart Jerry Prince - Chair Dan Vincent Stephanie Abrams Joe Wynkoop

Staff Present Mike Woods Doris LeMay Lake County Multimodal Lake County Lake County Lake County Sumter County Sumter County City of Clermont City of Mount Dora City of Tavares

Lake County Lake County Sumter County Multimodal Town of Lady Lake City of Mascotte Multimodal Town of Montverde

Executive Director Executive Assistant

- II. AGENDA UPDATE Move presentations before Action Items
- III. COMMENTS FROM THE GENERAL PUBLIC ON ANY AGENDA ITEMS None
- IV. CONSENT AGENDA None

### V. ACTION ITEMS

A. Approval of the June 8, 2022, Meeting Minutes

Motion was made by Nicolas Hemes seconded by T.J. Fish to approve the June 8, 2022, Meeting Minutes- motion passed by 10-0.

B. Review and approve the Emergency Transportation Improvement Program FY 2023-2027 (TIP) Roll Forward Amendment that occurred on September 23, 2022.

Motion was made by T.J. Fish, seconded by Nicolas Hemes to approve Emergency TIP Roll Forward Amendment - motion passed by 10-0.

### VI. DISCUSSION ITEMS

- A. Recommendation to the Board to be part of the Regional Transportation Management and Operations Program (RTSMOP). – Michael Woods
- B. 2023 List of Priority Projects (LOPP) Update and Call for Projects Jim Wood, Kimley Horn & Associates.
- C. 2045 Long Range Transportation Plan Amendment #2 and Call for projects Michael Woods
- D. Regional and Local Multi-use Trail Update Michael Stephens, Jeff Earhart, Gallus Quigley presented updates.

### VII. PRESENTATIONS, STATUS REPORTS

- A. Transit Update Jill Brown
- B. Urban SDK- GIS Data and Analytics Platform Micah Dickman
- C. FDOT Report Rakinya Hinson
- D. FTE Project Update Siaosi Fine
- E. County, City Updates, Committee Member Comments
- VIII. ADJOURNMENT There being no further business, meeting adjourned at 5:17 p.m.

Jerry Prince, Chair



# Unified Planning Work Program

July 1, 2022 – June 30, 2023 & July 1, 2023 – June 30, 2024

#### **Prepared by:**

Lake~Sumter Metropolitan Planning Organization 1300 Citizens Blvd, Suite 175 Leesburg, FL 34748 www.LakeSumterMPO.com

FY 2022/23 through FY 2023/2 FM# 439329-4-14-01 FM# 431400-1-14-30 FAP# 0457-060-M

Code of Federal Domestic Assistance Numbers: 20.205 – Highway Planning and Construction 20.505 – Federal Transit Technical Studies Grant (Metropolitan Planning)

**UPWP AMENDMENT #2 PACKET** 

Adopted: April 27, 2022 (Effective July 1, 2022) Amended: November 7, 2022 Amended February 22, 2023

The preparation of this report was financed in part by the U.S. Department of Transportation, the Federal Highway Administration, the Federal Transit Administration with the Florida Department of Transportation, Transportation Disadvantaged Trust Fund, and local participating governments. The views and opinions of this report do not necessarily reflect the official views or policy of the U.S. Department of Transportation.

Public participation is solicited without regard to race, color, national origin, age, sex, religion, disability, or family status.

#### PUBLIC NOTICE of a 2023-2024 UNIFIED PLANNING WORK PROGRAM AMENDMENT

Pursuant to the provisions of Chapter 286, Florida Statute, Section 286.0105, Sunshine Law, the Lake-Sumter Metropolitan Planning Organization (MPO) has scheduled the following for **February 2023** 

This ad is to serve as legal notice that the Lake-Sumter Metropolitan Planning Organization (MPO) will open the Public Review Period on February 1, 2023, for the amendment of the 2023-2024 Unified Planning Work Program (UPWP) and will close upon the Amendment approval at February 22, 2023, at the Lake~Sumter MPO Governing Board Meeting. The public is encouraged to participate in the approval of the 2023-2024 Unified Planning Work Program Amendment process. The UPWP is a federally required document that all Metropolitan Planning Organizations are required to develop every two years. It represents the two-year scope of services to be accomplished and the budget allocation for each task for the e next twenty-year period

The 2023-2024 Unified Planning Work Program Amendment may be reviewed on our website at <u>www.LakeSumterMPO.com</u> or call (352) 315-0170 and leave a message. Any questions should be directed to Michael Woods, Executive Director, Lake-Sumter MPO, 1300 Citizens BLVD., Suite 175, Leesburg, FL 34748, or call at (352) 315-0170; or by e-mail at <u>MWoods@LakeSumterMPO.com</u>

One or more MPO Governing Board members or one or more Lake County Board of County Commissioners or Sumter County Board of County Commissioners, and one or more members of different committees or boards may be in attendance and may participate in discussions on any of the committee or board meetings noticed in this monthly schedule. The list of meetings is not all-inclusive and may not contain special meetings or meetings that may not have been scheduled as of this posting. All interested citizens are welcome to attend. Public participation is solicited without regard to race, color, national origin, age, sex, religion, disability, or family status. Persons who require special accommodations under the Americans with Disabilities Act or persons who require translation services (free of charge) should contact the MPO at 352-315-0170 at least seven days prior to the scheduled meeting. Pursuant to the provisions of Chapter 286, Florida Statute, Section 286.0105, if a person decides to appeal any decision made by an above-named committee with respect to any matter considered during any meeting of such committee, they may need to ensure a verbatim record of the proceedings is made, which may include the testimony and evidence upon which the appeal is to be based.

#### LAKE-SUMTER MPO Meetings for February 2023

- Technical Advisory Committee (TAC) February 8, 2023, at 1:30 PM
- Community Advisory Committee \*CAC) February 8, 2023, at 3:00 PM
- Executive Committee (EC) February 22, 2023, at 1:00 PM
- MPO Governing Board February 22, 2023, at 2:00 PM

All meetings are held at the MPO Office located at 1300 Citizens Blvd., Suite 175, Leesburg, FL 34748

www.LakeSumterMPO.com

UPWP Amendment moving funds to balance Task budgets. This funding adjustment requires MPO Board approval as it is over the threshold to be considered a modification.

#### Summary of moving funds:

#### PL 112 Funds (G2795)

- (1) Move 60,000 From Task 4 Consultants to Task 3 Consultants
- (2) Move 10,000 From Task 4 Personnel to Task 3 Consultants

#### 5305 Funds (G2761) FDOT has requested the MPO spend the 5305 funds prior to PL funds

(1) Move 30,229 Task 2 Consultant to Task 4 Consultant

#### 5305 Funds (G1X23) FDOT has request the MPO spend the 5305 funds prior to the PL funds

- (1) Move 24,005 From Task 1 MPO Staff Salaries to Task 3 Consultants
- (2) Move 10,265.59 From Task 1 Consulting Services to Task 3 Consultants
- (3) Move 6,250 From Task 1 Accounting/Financial Analysis to Task 3 Consultants
- (4) Move 3,000 From Task 2 Personnel to Task 3 Consultants
- (5) Move 6,000 From Task 2 Consultant to Task 3 Consultants
- (6) Move 4,500 From Task 3 Personnel to Task 3 Consultants
- (7) Move 4,500 From Task 4 Personnel to Task 3 Consultants
- (8) Move 1,500 From Task 5 Personnel to Task 3 Consultants
- (9) Move 2,991.40 From Task 5 Consultant to Task 3 Consultants
- (10) Move 2,000 From Task 6 MPO Staff Salaries to Task 3 Consultants

	Task 1 Adm	ninistra	tion and Manager	nen	t				
			2023						
Funding Source	FH	IWA			FFY 21 FT	A 53	05(d)		
Contract Number	G	2795			G1	X23	• •	FY	2023 Total
Source Level	PL		Total		Federal		Total		
Personnel (salary and benefits)									
MPO Staff Salaries	\$ 193,510		-	\$	24,005		-	\$	217,515
Personnel (salary and benefits)	\$ 193,510	\$	193,510	\$	24,005	\$	24,005	\$	217,515
Consultant				_					
Consulting Services	\$ 37,272		-	\$	12,000		-	\$	49,272
Accounting/Financial Analysis	\$ 64,200		-	\$	6,250		-	\$	70,450
Consultant Subtotal	\$ 101,472	\$	101,472	\$	18,250	\$	18,250	\$	119,722
Travel									
Travel/Training	\$ 4,250		-				-	\$	4,250
Travel Subtotal	\$ 4,250	\$	4,250	\$	-	\$	-	\$	4,250
Direct Expenses	 								
Annual Financial Audit	\$ 15,000		-				-	\$	15,000
Telecommunications	\$ 4,560		-				-	\$	4,560
Freight and Postage	\$ 200			\$	100			\$	300
Office Lease	\$ 33,500							\$	33,500
Insurance	\$ 4,351		-				-	\$	4,351
Lake County Document Services	\$ 1,000		-				-	\$	1,000
Support Services by Lake County	\$ 29,000							\$	29,000
Legal Advertisements	\$ 500							\$	500
Office Supplies	\$ 3,000							\$	3,000
Info Tech Supplies	\$ 16,751							\$	16,751
Janitorial Services	\$ 3,500							\$	3,500
Direct Expenses Subtotal	\$ 111,362	\$	111,362		100	\$	100	\$	111,462
Total	\$ 410,594	\$	410,594	\$	42,355	\$	42,355	\$	452,949
		:	2024						
Funding Source	FF	IWA							
Contract Number	G	2795						FY :	2024 Total
Source	PL		Total				Total		
Personnel (salary and benefits)									
MPO Staff Salaries	\$ 193,510		-				-	\$	193,510
Personnel (salary and benefits)	\$ 193,510	\$	193,510	\$	-	\$	-	\$	193,510
Consultant									
Consulting Services	\$ 41,522		-				-	\$	41,522
Accounting/Financial Analysis	\$ 64,200		-				-	\$	64,200
Consultant Subtotal	\$ 105,722	\$	105,722	\$	-	\$	-	\$	105,722
Travel									
Travel/Training	\$ 4,250		-				-	\$	4,250
Travel Subtotal	\$ 4,250	\$	4,250	\$	-	\$	-	\$	4,250
Direct Expenses									
Annual Financial Audit	\$ 15,000		-				-	\$	15,000
Telecommunications	\$ 3,060							\$	3,060
Freight and Postage	\$ 200							\$	200
Office Lease	\$ 34,500							\$	34,500
Insurance	\$ 4,351							\$	4,351
Lake County Document Services	\$ 3,000							\$	3,000
Support Services by Lake County	\$ 29,000							\$	29,000
Legal Advertisements	\$ 2,500					ļ		\$	2,500
Office Supplies	\$ 5,000							\$	5,000
Info Tech Supplies	\$ 7,200		-				-	\$	7,200
Janitorial Services	\$ 3,500		-	<u> </u>			-	\$	3,500
Direct Expenses Subtotal	\$ 107,311	\$		\$	-	\$	-	\$	107,311
Total	\$ 410,793	\$	410,793	\$		\$		\$	410,793

		Task 1 Adm	ninistra	tion and Manage	men	t				
				2023						
Funding Source		FF	IWA			FFY 21 FT	A 53	05(d)		
Contract Number		G	2795				X23		FY	2023 Total
Source Level		PL		Total		Federal		Total		
Personnel (salary and benefits)										
MPO Staff Salaries	\$	193,510		-				-	\$	193,510
Personnel (salary and benefits)	\$	193,510	\$	193,510	) \$	-	\$	-	\$	193,510
Consultant	Ŧ	.,,,,,,,,,,,,,,,,,,,,,,,,,,,,,,,,,,,,,,	Ŧ	1707010	*		Ŧ		Ŧ	.,,,,,,,,
Consulting Services	\$	37,272		-	\$	1,734		-	\$	39,006
Accounting/Financial Analysis	\$	64,200		-	-	.,		-	\$	64,200
Consultant Subtotal	\$	101,472	\$	101,472	\$	1,734	\$	1,734	\$	103,206
Travel	Ŧ		Ŧ	101,172	•	.,, .	Ŧ	.,, .	Ŧ	100,200
Travel/Training	\$	4,250		-				-	\$	4,250
Travel Subtotal	\$	4,250	\$	4,250	) \$	-	\$	-	\$	4,250
Direct Expenses	Ψ	1,200	Ψ	1,200	Ψ		Ψ		Ψ	1,200
Annual Financial Audit	\$	15,000		-				_	\$	15,000
Telecommunications	\$ \$	4,560		_	+		-	_	\$	4,560
Freight and Postage	\$ \$	200			\$	100	-		\$	4,300
Office Lease	\$	33,500			φ	100			\$	33,500
	\$	4,351		_	_			-	⇒ \$	4,351
Insurance	\$ \$	1,000		-	_			-	⊅ \$	1,000
Lake County Document Services	-			-	_			-		
Support Services by Lake County	\$	29,000							\$	29,000
Legal Advertisements	\$	500			_				\$	500
Office Supplies	\$	3,000			_				\$	3,000
Info Tech Supplies	\$	16,751							\$	16,751
Janitorial Services	\$	3,500							\$	3,500
Direct Expenses Subtotal	\$	111,362	\$	111,362		100	\$	100	\$	111,462
Total	\$	410,594	\$	410,594	\$	1,834	\$	1,834	\$	412,428
				2024						
Funding Source		FF	IWA							
Contract Number		G	2795						FY	2024 Total
Source		PL		Total				Total		
Personnel (salary and benefits)										
MPO Staff Salaries	\$	193,510		-				-	\$	193,510
Personnel (salary and benefits)	\$	193,510	\$	193,510	) \$	-	\$	-	\$	193,510
Consultant										
Consulting Services	\$	41,522		-				-	\$	41,522
Accounting/Financial Analysis	\$	64,200		-				-	\$	64,200
Consultant Subtotal	\$	105,722	\$	105,722	2 \$	-	\$	-	\$	105,722
Travel	Ŧ		Ŧ	1007722	•		Ŧ		Ŧ	
Travel/Training	\$	4,250		-				-	\$	4,250
Travel Subtotal	\$	4,250	\$	4,250	) \$	-	\$	-	\$	4,250
Direct Expenses	Ψ	1,200	Ψ	1,200	Ψ		Ψ		Ψ	1,200
Annual Financial Audit	\$	15,000		_				_	\$	15,000
Telecommunications	\$	3,060		-				-	♪ \$	3,060
	> \$	200			_				⊅ \$	200
Freight and Postage	\$ \$	34,500			_				♪ \$	34,500
Office Lease	\$				+				\$ \$	4,351
Insurance		4,351			_					4,351
Lake County Document Services	\$	3,000			_				\$	
Support Services by Lake County	\$	29,000			_				\$	29,000
Legal Advertisements	\$	2,500							\$	2,500
Office Supplies	\$	5,000							\$	5,000
Info Tech Supplies	\$	7,200		-				-	\$	7,200
Janitorial Services	\$	3,500		-			<u> </u>	-	\$	3,500
Direct Expenses Subtotal	\$	107,311		107,311		-	\$	-	\$	107,311
Total	\$	410,793	\$	410,793			\$		\$	410,793

			Task	2 Sh	ort Range Planning									
					2023									
Funding Source	F	HWA			FFY 21 FTA	5305	5(d)			FFY 21 FT	A 53	05(d)		
Contract Number	G	2795			G276	51				G1	X23		FY 2	2023 Total
Source Level	PL	Tota	al		Federal		Total			Federal		Total		
Personnel (salary and benefits)						-			_					
MPO Staff Salaries	\$ 20,713	-					-		\$	3,000		-	\$	23,713
Personnel (salary and benefits)	\$ 20,713	\$	20,713	\$	-	\$		-	\$	3,000	\$	3,000	\$	23,713
Consultant														
Consulting Services	\$ 55,255	-		\$	30,229		-		\$	6,000		-	\$	91,484
Consultant Subtotal	\$ 55,255	\$	55,255	\$	30,229	\$		30,229	\$	6,000	\$	6,000	\$	91,484
Total	\$ 75,967	\$	75,967	\$	30,229	\$		30,229	\$	9,000	\$	9,000	\$	115,196
					2024									
Funding Source	F	HWA												
Contract Number	G	2795											FY 2	2024 Total
Source	PL	Tota	al				Total					Total		
Personnel (salary and benefits)														
MPO Staff Salaries	\$ 20,713	-					-					-	\$	20,713
Personnel (salary and benefits)	\$ 20,713	\$	20,713	\$	-	\$		-	\$	-	\$	-	\$	20,713
Consultant	 													
Consulting Services	\$ 85,484	-					-					-	\$	85,484
Consultant Subtotal	\$	\$	85,484	\$	-	\$		-	\$	-	\$	-	\$	85,484
Total	\$ 106,196	\$	106,196	\$	-	\$		-	\$	-	\$	-	\$	106,196

				Task	2 Shor	t Range Planning									
						2023									
Funding Source	F	HWA				FFY 21 FT	A 5305	5(d)			FFY 21 F	TA 53	05(d)		
Contract Number	G	2795				G2	761				G	1X23		FY 2	023 Total
Source Level	PL		Total			Federal		Total		F€	ederal		Total		
MPO Budget Reference	CPG					FTA									
Personnel (salary and benefits)															
MPO Staff Salaries	\$ 20,713		-					-					-	\$	20,713
Personnel (salary and benefits)	\$ 20,713	\$	2	20,713	\$	-	\$		-	\$	-	\$	-	\$	20,713
Consultant												_			
Consulting Services	\$ 55,255		-					-					-	\$	55,255
Consultant Subtotal	\$ 55,255			55,255		-	\$		-	\$	-	\$	-	\$	55,255
Total	\$ 75,967	\$	7	75,967	\$	-	\$		-	\$	-	\$	-	\$	75,967
						2024									
Funding Source		HWA													
Contract Number	G	2795										_		FY 2	024 Total
Source	PL		Total					Total					Total		
MPO Budget Reference	CPG														
Personnel (salary and benefits)															
MPO Staff Salaries	\$ 20,713		-					-					-	\$	20,713
Personnel (salary and benefits)	\$ 20,713	\$	2	20,713	\$	-	\$		-	\$	-	\$	-	\$	20,713
Consultant															
Consulting Services	\$ 85,484		-					-					-	\$	85,484
Consultant Subtotal	\$ 85,484			35,484		-	\$		-	\$	-	\$	-	\$	85,484
Total	\$ 106,196	\$	10	06,196	\$	-	\$		-	\$	-	\$	-	\$	106,196

			Tas	k 3 Lo	ong Range Planning								
					2023								
Funding Source	FI	HWA			FFY 21 FT	A 530	5(d)		FFY 21 FT	A 530	05(d)		
Contract Number	G	2795			G21	761			G1	X23		FY 2	2023 Total
Source Level	PL		Total		Federal		Total		Federal		Total		
Personnel (salary and benefits)								_					
MPO Staff Salaries	\$ 20,713		-				-	\$	4,500		-	\$	25,213
Personnel (salary and benefits)	\$ 20,713	\$	20,713	\$	-	\$	-	\$	4,500	\$	4,500	\$	25,213
Consultant													
Consulting Services	\$ 124,649		-				-	\$	20,000		-	\$	144,649
Consultant Subtotal	\$ 124,649	\$	124,649	\$	-	\$	-	\$	20,000	\$	20,000	\$	144,649
Total	\$ 145,361	\$	145,361	\$	-	\$	-	\$	24,500	\$	24,500	\$	169,861
					2024								
Funding Source	FI	HWA											
Contract Number	G	2795										FY 2	2024 Total
Source	PL		Total				Total				Total		
Personnel (salary and benefits)													
MPO Staff Salaries	\$ 20,713		-				-				-	\$	20,713
Personnel (salary and benefits)	\$ 20,713	\$	20,713	\$	-	\$	-	\$	-	\$	-	\$	20,713
Consultant													
Consulting Services	\$ 110,686		-				-				-	\$	110,686
Consultant Subtotal	\$ 110,686	\$	110,686	\$	-	\$	-	\$	-	\$	-	\$	110,686
Total	\$ 131,398	\$	131,398	\$	-	\$	-	\$	-	\$	-	\$	131,398

		Tas	k 3 Long Range Planning				
			2023				
Funding Source	F	HWA	FFY 21 FT	A 5305(d)	FFY 21 F	FA 5305(d)	
Contract Number	G	2795	G2	761	G1	X23	FY 2023 Total
Source Level	PL	Total	Federal	Total	Federal	Total	
MPO Budget Reference	CPG		FTA				
Lookup Name	2023 FHWA G2795 (PL)	FHWA G2795 (Total)	FY 21 FTA 5305(d) G2761 (l	21 FTA 5305(d) G2761 (	7t FTA 5305(d) G1X	(FTA 5305(d) G1X2	3 (Total)
Personnel (salary and benefits)							
MPO Staff Salaries	\$ 20,713	-		-		-	\$ 20,713
Personnel (salary and benefits)	\$ 20,713	\$ 20,713	\$-	\$-	\$-	\$-	\$ 20,713
Consultant							
Consulting Services	\$ 194,649	-		-	\$ 85,012	-	\$ 279,661
Consultant Subtotal	\$ 194,649			\$-	\$ 85,012		
Total	\$ 215,361	\$ 215,361	\$-	\$-	\$ 85,012	\$ 85,012	\$ 300,373
			2024				
Funding Source		HWA					
Contract Number		2795					FY 2024 Total
Source	PL	Total		Total		Total	
MPO Budget Reference	CPG						
Lookup Name	2024 FHWA G2795 (PL)	FHWA G2795 (Total)		(Total)		(Total)	
Personnel (salary and benefits)	- T .		Γ				
MPO Staff Salaries	\$ 20,713	-		-		-	\$ 20,713
Personnel (salary and benefits)	\$ 20,713	\$ 20,713	\$-	\$ -	\$-	\$ -	\$ 20,713
Consultant				[		I	<b>A 440</b> (2)
Consulting Services	\$ 110,686	- 110 / 0/	<b>.</b>	-		-	\$ 110,686
Consultant Subtotal	\$ 110,686			<u>\$</u> -	\$-	> -	\$ 110,686
Total	\$ 131,398	\$ 131,398	\$-	\$-	\$-	\$ -	\$ 131,398

			Task 4	4 Sp	ecial Studies									
				2	2023									
Funding Source	F	HWA	FFY 21 FTA	530	05(d)		CT	D		FFY 21 FT	A 5	305(d)		
Contract Number	G	52795	G276	61			G	3		G1	X23		FY	2023 Total
Source Level	PL	Total	Federal		Total		State		Total	Federal		Total		
Personnel (salary and benefits)														
MPO Staff Salaries	\$ 41,425	-			-				-	\$ 4,500		-	\$	45,925
Personnel (salary and benefits)	\$ 41,425	\$ 41,425	\$ -	\$	-	-	\$ -	\$	-	\$ 4,500	\$	4,500	\$	45,925
Consultant		-											-	
Consulting Services	\$ 186,415	-	\$ 90,686		-		\$ 48,029		-	\$ 32,500		-	\$	357,630
Consultant Subtotal	\$ 186,415	\$ 186,415	\$ 90,686	\$	90,6	686	\$ 48,029	\$	48,029	\$ 32,500	\$	32,500	\$	357,630
Travel													-	
Total	\$ 227,840	\$ 227,840	\$ 90,686	\$	90,6	686	\$ 48,029	\$	48,029	\$ 37,000	\$	37,000	\$	403,555
				4	2024									
Funding Source		HWA					CT							
Contract Number	G	52795					G	3					FY	2024 Total
Source	PL	Total			Total		State		Total			Total		
Personnel (salary and benefits)														
MPO Staff Salaries	\$ 41,425	-			-				-			-	\$	41,425
Personnel (salary and benefits)	\$ 41,425	\$ 41,425	\$ -	\$	-	-	\$ -	\$	-	\$ -	\$	-	\$	41,425
Consultant		-												
Consulting Services	\$ 104,780	-			-		\$ 48,029		-			-	\$	152,809
Consultant Subtotal	\$ 104,780		-	\$	-	-	\$ 48,029	\$	48,029	\$ -	\$	-	\$	152,809
Total	\$ 146,205	\$ 146,205	\$ -	\$	-	-	\$ 48,029	\$	48,029	\$ -	\$	-	\$	194,234

					Task	4 Sp	pecial Studies										
						2	2023										
Funding Source		F	HWA		FFY 21 FTA	530	05(d)		CT	D			FFY 21 FT	A 530	5(d)		
Contract Number		G	2795		G276	51			G	3			G1)	(23		FY 2	023 Total
Source Level		PL	Total		Federal		Total		State		Total		Federal		Total		
MPO Budget Reference		CPG			FTA				CTD								
Lookup Name	2023	FHWA G2795 (PL	FHWA G2795 (Total)	Y 2'	1 FTA 5305(d) G2761 (F		FFY 21 FTA 5305(d) G2761 (Total)	2	2023 CTD G3 (State)	(	CTD G3 (Total)	FTA	5305(d) G1X	TA 53	305(d) G1X2	3 (Tota	a <i>l)</i>
Personnel (salary and benefits)									•								
MPO Staff Salaries	\$	31,425	-				-				-				-	\$	31,425
Personnel (salary and benefits)	\$	31,425	\$ 31,425	\$	-	\$	-	\$	-	\$	-	\$	-	\$	-	\$	31,425
Consultant																	
Consulting Services	\$	126,415	=	\$	120,915		-	\$	48,029		-	\$	32,500		-	\$	327,859
Consultant Subtotal	\$	126,415	\$ 126,415	\$	120,915	\$	120,915	\$	48,029	\$	48,029	\$	32,500	\$	32,500	\$	327,859
Travel																	
Total	\$	157,840	\$ 157,840	\$	120,915	\$	120,915	\$	48,029	\$	48,029	\$	32,500	\$	32,500	\$	359,284
						4	2024										
Funding Source			HWA						CT								
Contract Number			2795						G	3						FY 2	024 Total
Source		PL	Total				Total		State		Total				Total		
MPO Budget Reference		CPG							CTD								
Lookup Name	2024	FHWA G2795 (PL)	FHWA G2795 (Total)				(Total)	ŝ	2024 CTD G3 (State)	(	CTD G3 (Total)				(Total)		
Personnel (salary and benefits)																	
MPO Staff Salaries	\$	41,425	-				-				-				-	\$	41,425
Personnel (salary and benefits)	\$	41,425	\$ 41,425	\$	-	\$	-	\$	-	\$	-	\$	-	\$	-	\$	41,425
Consultant																	
Consulting Services	\$	104,780	-				-	\$	48,029		-				-	\$	152,809
Consultant Subtotal	\$	104,780			-	\$	-	\$	48,029		48,029	\$	-	\$	-	\$	152,809
Total	\$	146,205	\$ 146,205	\$	-	\$	-	\$	48,029	\$	48,029	\$	-	\$	-	\$	194,234

	Task 5 P	Public Outre	each Participat	on					
		202	23						
Funding Source	F	HWA			FFY 21 FT	A 53	05(d)		
Contract Number	(	G2795			G1	X23		FY 2	2023 Total
Source Level	PL		Total		Federal		Total		
Personnel (salary and benefits)		-				-		-	
MPO Staff Salaries	\$ 10,356		-	\$	1,500		-	\$	11,856
Personnel (salary and benefits)	\$ 10,356	\$	10,356	\$	1,500	\$	1,500	\$	11,856
Consultant									
Consulting Services	\$ 55,654		-	\$	7,650		-	\$	63,304
Total	\$ 66,010	\$	66,010	\$	9,150	\$	9,150	\$	75,160
		202	24						
Funding Source	F	HWA							
Contract Number	(	G2795						FY 2	2024 Total
Source	PL		Total				Total		
Personnel (salary and benefits)									
MPO Staff Salaries	\$ 10,356		-				-	\$	10,356
Personnel (salary and benefits)	\$ 10,356	\$	10,356	\$	-	\$	-	\$	10,356
Consultant									
Consulting Services	\$ 33,126		-				-	\$	33,126
Consultant Subtotal	\$ 33,126	\$	33,126	\$	-	\$	-	\$	33,126
Total	\$ 43,482	\$	43,482	\$	-	\$	-	\$	43,482

	Task 5 F	Public Outreach Participation	on			
		2023				
Funding Source		FHWA	FFY 21 FT	A 5305(d)		
Contract Number		G2795	G1	X23	FY 2023	Total
Source Level	PL	Total	Federal	Total		
MPO Budget Reference	CPG					
Lookup Name	2023 FHWA G2795 (PL	FHWA G2795 (Total)	FTA 5305(d) G1X	TA 5305(d) G1X2	3 (Total)	
Personnel (salary and benefits)						
MPO Staff Salaries	\$ 10,356	-		-		0,356
Personnel (salary and benefits)	\$ 10,356	\$ 10,356	\$-	\$-	\$ 1	0,356
Consultant						
Consulting Services	\$ 55,654	-	\$ 4,659	-		60,313
Total	\$ 66,010	\$ 66,010	\$ 4,659	\$ 4,659	\$ 7	0,669
		2024				
Funding Source		FHWA				
Contract Number		G2795			FY 2024	Total
Source	PL	Total		Total		
MPO Budget Reference	CPG					
Lookup Name	2024 FHWA G2795 (PL	, FHWA G2795 (Total)		(Total)		
Personnel (salary and benefits)				-		
MPO Staff Salaries	\$ 10,356	-		-		0,356
Personnel (salary and benefits)	\$ 10,356	\$ 10,356	\$-	\$-	\$ 1	0,356
Consultant		1	•	•		
Consulting Services	\$ 33,126	-		-		3,126
Consultant Subtotal	\$ 33,126	\$ 33,126		\$ -		3,126
Total	\$ 43,482	\$ 43,482	\$-	\$-	\$ 4	3,482

		6 MPO Rec	iiona	al Activities						
	1		2023	3	1			005(1)	•	
Funding Source		FHWA				FFY 21 FT			↓ _	
Contract Number		G279	5			G12	X23		F	Y 2023 Total
Source Level		PL		Total		Federal		Total		
Personnel (salary and benefits)			0							
MPO Staff Salaries	\$	10,356	\$	10,356	\$	2,000	\$	2,000	\$	12,356
Personnel (salary and benefits)	\$	10,356	\$	10,356	\$	2,000	\$	2,000	\$	12,356
Consultant										
Annual Allocation for CFMPOA (funds										
to Metroplan)	\$	5,000	\$	5,000			\$	-	\$	5,000
Consultant Subtotal	\$	5,000	\$	5,000	\$	-	\$	-	\$	5,000
Total	\$	15,356	\$	15,356	\$	2,000	\$	2,000	\$	17,356
			2024	1						
Funding Source		FHWA	Ą							
Contract Number		G279	5						F	Y 2024 Total
Source Level		PL		Total				Total	1	
Personnel (salary and benefits)										
MPO Staff Salaries	\$	10,356	\$	10,356			\$	-	\$	10,356
Personnel (salary and benefits)	\$	10,356	\$	10,356	\$	-	\$	-	\$	10,356
Consultant										
Annual Allocation for CFMPOA (funds										
to Metroplan)	\$	5,000	\$	5,000			\$	-	\$	5,000
Consultant Subtotal	\$	5,000	\$	5,000	\$	-	\$	-	\$	5,000
Total	\$	15,356	\$	15,356	\$	-	\$	-	\$	15,356

	6 MPO Reg	jiona	I Activities						
		2023	}						
Funding Source	FHW	ł			FFY 21 F	FA 53	305(d)		
Contract Number	G279	5				X23		FY 2	2023 Total
Source Level	PL		Total	F	ederal		Total	1	
Personnel (salary and benefits)								- U <b>U</b>	
MPO Staff Salaries	\$ 10,356	\$	10,356			\$	-	\$	10,356
Personnel (salary and benefits)	\$ 10,356	\$	10,356	\$	-	\$	-	\$	10,356
Consultant									
Annual Allocation for CFMPOA (funds									
to Metroplan)	\$ 5,000	\$	5,000			\$	-	\$	5,000
Consultant Subtotal	\$ 5,000	\$	5,000	\$	-	\$	-	\$	5,000
Total	\$ 15,356	\$	15,356	\$	-	\$	-	\$	15,356
		2024	-						
Funding Source	FHW	Ą							
Contract Number	G279	5						FY 2	2024 Total
Source Level	PL		Total				Total	1	
Personnel (salary and benefits)									
MPO Staff Salaries	\$ 10,356	\$	10,356			\$	-	\$	10,356
Personnel (salary and benefits)	\$ 10,356	\$	10,356	\$	-	\$	-	\$	10,356
Consultant									
Annual Allocation for CFMPOA (funds									
to Metroplan)	\$ 5,000	\$	5,000			\$	-	\$	5,000
Consultant Subtotal	\$ 5,000	\$	5,000	\$	-	\$	-	\$	5,000
Total	\$ 15,356	\$	15,356	\$	-	\$	-	\$	15,356

	6 MPO Re	gional Act	ivities				
		2023					
Funding Source			FHWA				
Contract Number			G2795			FY 202	23 Total
Source Level	PL		SL	Total			
Consultant							
Annual Allocation for CFMPOA (funds							
to Metroplan)	\$ 5,000			\$	5,000	\$	5,000
Consultant Subtotal	\$ 5,000	\$	-	\$	5,000	\$	5,000
Total	\$ 5,000	\$	-	\$	5,000	\$	5,000
		2024					
Funding Source			HWA				
Contract Number			G2795			FY 202	24 Total
Source Level	PL		SL	Total			
Consultant							
Annual Allocation for CFMPOA (funds							
to Metroplan)	\$ 5,000			\$	5,000	\$	5,000
Consultant Subtotal	\$ 5,000	\$	-	\$	5,000	\$	5,000
Total	\$ 5,000	\$	-	\$	5,000	\$	5,000

	6 MPO Re	gional Act	ivities				
		2023					
Funding Source			FHWA				
Contract Number			G2795			FY 2023	3 Total
Source Level	PL		SL	Total			
Consultant							
Annual Allocation for CFMPOA (funds							
to Metroplan)	\$ 5,000			\$ ļ	5,000	\$	5,000
Consultant Subtotal	\$ 5,000	\$	-	\$ ļ	5,000	\$	5,000
Total	\$ 5,000	\$	-	\$ ļ	5,000	\$	5,000
		2024					
Funding Source			FHWA				
Contract Number			G2795			FY 2024	4 Total
Source Level	PL		SL	Total			
Consultant							
Annual Allocation for CFMPOA (funds							
to Metroplan)	\$ 5,000			\$ Į	5,000	\$	5,000
Consultant Subtotal	\$ 5,000	\$	-	\$ ļ	5,000	\$	5,000
Total	\$ 5,000	\$	-	\$ ļ	5,000	\$	5,000

Agency Participation										_						
Fund	ding Source		CT	D			FFY 21 FT.	A 53	05(d)		FFY 21 FT	4 53	805(d)		FHW	4
	Contract		G	3			G1)	X23			G22	761			G279	5
	Fiscal Year		2023		2024		2023		2024		2023		2024		2023	2024
Те	otal Budget	\$	48,029	\$	48,029	\$	124,005	\$	-	\$	120,915	\$	-	\$	941,128 \$	853,430
Task 1 Administration and Manageme	ent				ļ	1		1	I					1	l	
Personnel (salary and benefits)		\$	-	\$	-	\$	24,005	\$	-	\$		\$	-	\$	193,510 \$	193,510
Consultant		\$	-	\$	-	\$	18,250	-	-	\$		\$	-	\$	101,472 \$	105,722
Travel		\$	-	\$	-	\$	-	\$	-	\$		\$	-	\$	4,250 \$	4,250
Direct Expenses		\$	-	\$	-	\$	100	\$	-	\$		\$	-	\$	111,362 \$	107,311
	Sub Total	\$	-	\$	-	\$	42,355	\$	-	\$		\$	-	\$	410,594 \$	410,793
Task 2 Short Range Planning																
Personnel (salary and benefits)		\$	-	\$	-	\$	3,000		-	\$		\$	-	\$	20,713 \$	20,713
Consultant		\$	-	\$	-	\$	6,000	\$	-	\$	30,229	\$	-	\$	55,255 \$	85,484
	Sub Total	\$	-	\$	-	\$	9,000	\$	-	\$	30,229	\$	-	\$	75,967 \$	106,196
Task 3 Long Range Planning																
Personnel (salary and benefits)		\$	-	\$	-	\$	4,500		-	\$		\$	-	\$		20,713
Consultant		\$	-	\$	-	\$	20,000		-	\$		\$	-	\$	·	110,686
	Sub Total	\$	-	\$	-	\$	24,500	\$	-	\$		\$	-	\$	145,361 \$	131,398
Task 4 Special Studies						1		1		1 .				1		
Personnel (salary and benefits)		\$	-	\$	-	\$	4,500		-	\$		\$	-	\$		41,425
Consultant		\$	48,029		48,029	\$	32,500		-	\$			-	\$		104,780
	Sub Total	\$	48,029	\$	48,029	\$	37,000	\$	-	\$	90,686	\$	-	\$	227,840 \$	146,205
Task 5 Public Outreach Participation									1	1.4				1		
Personnel (salary and benefits)		\$	-	\$	-	\$	1,500		-	\$		\$	-	\$	10,356 \$	10,356
Consultant		\$	-	\$	-	\$	7,650	1	-	\$		\$	-	\$		33,126
	Sub Total	\$	-	\$	-	\$	9,150	\$	-	\$		\$	-	\$	66,010 \$	43,482
6 MPO Regional Activities	1	<b>_</b>		¢		<b></b>	0.000	<b></b>				¢		L ¢	10.05/ *	10.05/
Personnel (salary and benefits)		\$	-	\$	-	\$	2,000	-	-	\$		\$	-	\$		10,356
Consultant	0.1.7.1.1	\$	-	\$	-	\$	-	\$	-	\$		\$	-	\$		5,000
	Sub Total	\$	-	\$	-	\$	2,000	\$	-	\$		\$	-	\$	15,356 \$	15,356
TOTAL PRO	GRAMMED	\$	48,029	\$	48,029	\$	124,005	\$	-	\$	5 120,915	\$	-	\$	941,128 \$	853,430

Agency Participation																
Funding S	Source		CTI	כ			FFY 21 FTA	4 53	05(d)		FFY 21 FTA	153	05(d)		FHWA	
Со	ntract		G3		-		G1X	23			G27	61	-		G2795	
Fisca	al Year		2023		2024		2023		2024		2023		2024		2023	2024
Total B	Budget	\$	48,029	\$	48,029	\$	124,005	\$	-	\$	120,915	\$	-	\$	941,128 \$	853,430
Task 1 Administration and Management	1	1				1				1				1		
Personnel (salary and benefits)		\$	-	\$	-	\$	-	\$	-	\$	-	\$	-	\$	193,510 \$	193,510
Consultant		\$	-	\$	-	\$	1,734	\$	-	\$	-	\$	-	\$	101,472 \$	105,722
Travel		\$	-	\$	-	\$	-	\$	-	\$		\$	-	\$	4,250 \$	4,250
Direct Expenses		\$	-	\$	-	\$	100	\$	-	\$	-	\$	-	\$	111,362 \$	107,311
Sul	b Total	\$	-	\$	-	\$	1,834	\$	-	\$	-	\$	-	\$	410,594 \$	410,793
Task 2 Short Range Planning																
Personnel (salary and benefits)		\$	-	\$	-	\$	-	\$	-	\$	-	\$	-	\$	20,713 \$	20,713
Consultant		\$	-	\$	-	\$	-	\$	-	\$	-	\$	-	\$	55,255 \$	85,484
Sub	o Total	\$	-	\$	-	\$	-	\$	-	\$	-	\$	-	\$	75,967 \$	106,196
Task 3 Long Range Planning																
Personnel (salary and benefits)		\$	-	\$	-	\$	-	\$	-	\$		\$	-	\$	20,713 \$	20,713
Consultant		\$	-	\$	-	\$	85,012		-	\$	-	\$	-	\$	<mark>194,649</mark> \$	110,686
	o Total	\$	-	\$	-	\$	85,012	\$	-	\$	-	\$	-	\$	215,361 \$	131,398
Task 4 Special Studies																
Personnel (salary and benefits)		\$	-	\$	-	\$		\$	-	\$		\$	-	\$	<mark>31,425</mark> \$	41,425
Consultant		\$		\$	48,029	\$	32,500		-	\$	120,915		-	\$	<mark>126,415</mark> \$	104,780
	o Total	\$	48,029	\$	48,029	\$	32,500	\$	-	\$	120,915	\$	-	\$	157,840 \$	146,205
Task 5 Public Outreach Participation																
Personnel (salary and benefits)		\$	-	\$	-	\$	-	\$	-	\$		\$	-	\$	10,356 \$	10,356
Consultant		\$	-	\$	-	\$	4,659		-	\$	1	\$	-	\$	55,654 \$	33,126
	o Total	\$	-	\$	-	\$	4,659	\$	-	\$	-	\$	-	\$	66,010 \$	43,482
6 MPO Regional Activities																
Personnel (salary and benefits)		\$	-	\$	-	\$	-	\$	-	\$		\$	-	\$	10,356 \$	10,356
Consultant		\$	-	\$	-	\$	-	\$	-	\$		\$	-	\$	5,000 \$	5,000
	o Total	\$	-	\$	-	\$		\$	-	\$		\$	-	\$	15,356 \$	15,356
TOTAL PROGRAM	MMED	\$	48,029	\$	48,029	\$	124,005	\$	-	\$	120,915	\$	-	\$	941,128 \$	853,430



Lake-Sumter MPO

## Community Advisory Committee 2023 Member List

	DEDDECENTING		
NAME	REPRESENTING	<u>APPOINTED</u>	EXPIRATION
Kenneth Daniels	Lake County	01/13/19	12/21/23
Christopher Lutz (Alternate)	Lake County	01/15/19	12/31/23
Julie McKenzie	Lake County	01/15/19 01/15/19	12/31/23
Matthew Silbernagel Garrett Pacquette (Alternate)	Lake County Lake County	01/15/19	12/31/23 12/31/23
Susan Martin	Lake County	01/15/19	12/31/23
Egor Emery	Lake County	01/15/19	12/31/23
Katherine Cressman	Lake County	01/15/19	12/31/23
Stuart Kramlich (Alternate)	Lake County	01/15/19	12/31/23
Greg Lewis	Lake County	01/15/19	12/31/23
Vacant	Lake County	01/15/19	12/31/23
Christopher Barnhart	Lake County	01/15/19	12/31/23
Timothy J. Bailey	Lake County	01/15/19	12/31/23
Jarrod Shoemaker (Alternate)	Lake County	01/15/19	12/31/23
John Komoroske	Sumter County	01/15/19	12/31/23
Jerry Prince	Sumter County	01/15/19	12/31/23
Nicolas Hemes	Sumter County	01/15/19	12/31/23
Vacant	Town of Astatula		
Vacant	City of Bushnell		
Vacant	City of Center Hill		
Vincent Niemiec	City of Clermont	01/13/21	12/31/23
Vacant	City of Coleman		
Vacant	City of Eustis		
Vacant	City of Fruitland Park		
Vacant	City of Groveland		
Vacant	Town of Howey-in-the-Hills		
Dan Vincent	Town of Lady Lake	11/16/21	12/31/23
Vacant	City of Leesburg		
Meghan DeSoto	City of Mascotte	01/05/23	12/31/26
Stephanie Abrams			
Vacant	City of Minneola		
Joe Wynkoop	Town of Montverde	01/14/22	12/31/23
Mason Allen			
	City of Mount Dora	01/15/19	12/31/23
T.J. Fish	City of Tavares	01/15/19	12/31/23
Vacant	City of Umatilla		
JoseLopez	City of Webster		
Vacant	City of Wildwood		
Vacant	Transportation Disadvantaged		



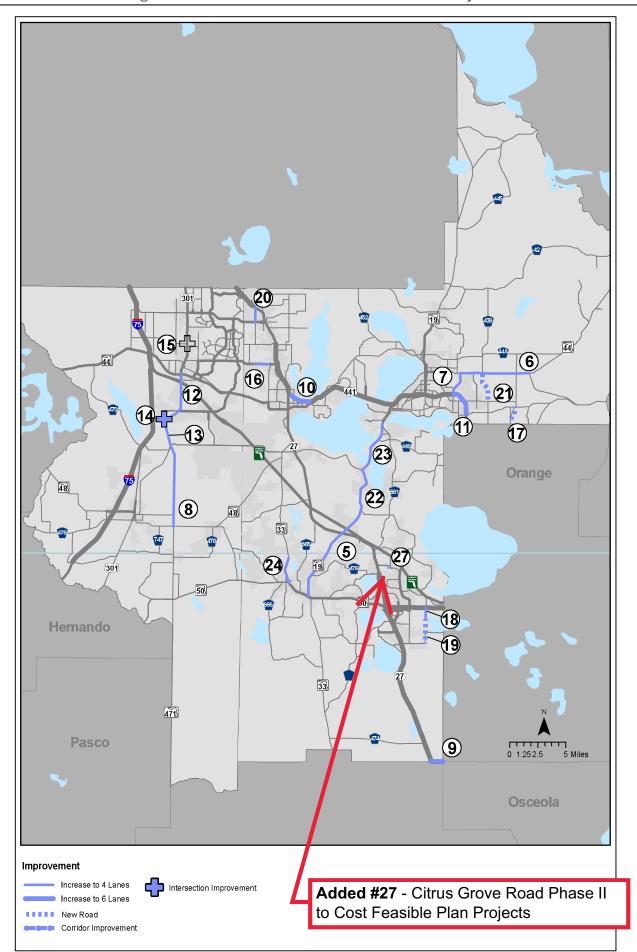
# Lake-Sumter MPO

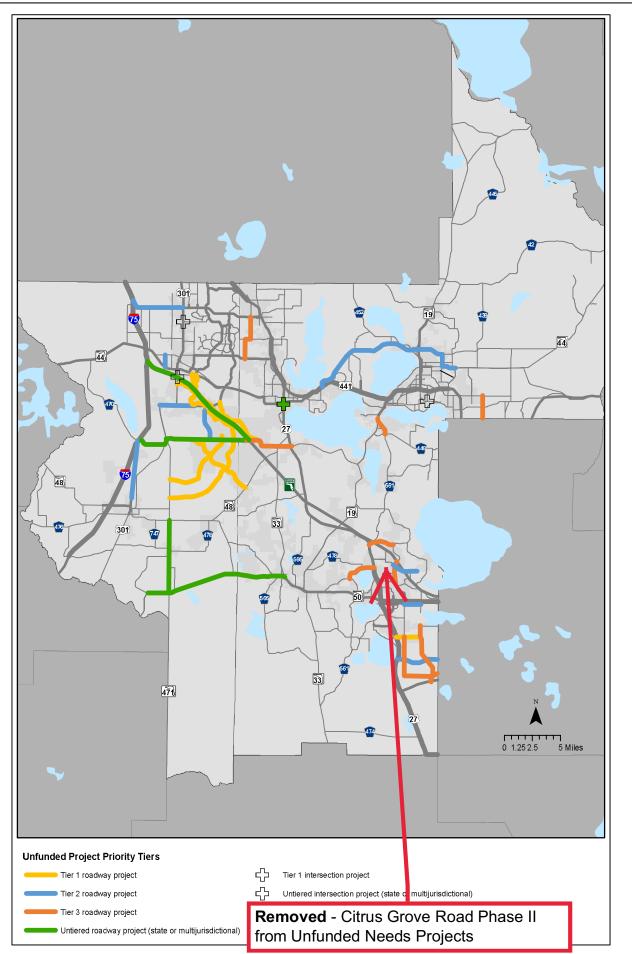
2045 Long Range Transportation Plan Final Plan Document

> Amendment Excerpts February 8, 2023

Map ID	Location	On Street	From	То	Improvement Type	Implementatio Timeframe				
	Lake/ Sumter	Autono	Intelligent Tran mous, Connected	sportation Systen , Electric, and Sha		2031-2035				
	Lake/ Sumter	Autono	Intelligent Tran mous, Connected	sportation Systen , Electric, and Sha		2036-2040				
Loca	I Projects -	Figure 4-3								
16	Lake	CR-466A	E of Timbertop Lane	Poinsettia Ave	Widen to 4 Lanes	2026-2030				
17	Lake	CR-437 Realignment	Oak Tree Drive	SR-46	New 2 Lanes	2031-2035				
18	Lake	CR-455/ Hartle Rd	Lost Lake Road	Good Hearth Blvd	Widen to 4 Lanes	2026-2030				
19	Lake	CR-455/ Hartle Rd	Hartwood Marsh	Lost Lake	New 4 Lanes	2026-2030				
20	Hartle Rd Rolling Acres		Co Rd 466	Griffin Ave	Widen to 4 Lanes	2036-2045				
21	Lake	Round Lake Rd Ext. (A)	Wolf Branch Rd.	SR-44	New 4 Lanes	2036-2045				
27	Lake	Citrus Grove Road Phase II	E of US 27	Grassy Lake Road	Widen to 4 Lanes/ New 4 Lanes	2021-2025				
204	5 Capacity P	Projects: Partially	r Funded							
204 Map ID	5 Capacity P Location		Funded	То	Improvement Type	Implementatic Timeframe				
Map ID		Projects: Partially On Street		То		Implementatic Timeframe				
Map ID	Location	Projects: Partially On Street		To CR-48						
Map ID State	Location e Projects -	On Street Figure 4-3	From		Type Strategic	Timeframe 2036-2045				
Map ID State 22 23	Location e Projects - Lake	Projects: Partially On Street Figure 4-3 SR-19 SR-19	From CR-455	CR-48	Type Strategic Improvement* Strategic	Timeframe				
Map ID State 22 23	Location Projects - Lake Lake	Projects: Partially On Street Figure 4-3 SR-19 SR-19	From CR-455	CR-48	Type Strategic Improvement* Strategic	Timeframe 2036-2045				
Map ID State 22 23 Loca 24	Location Projects - Lake Lake I Projects - Lake	Projects: Partially On Street Figure 4-3 SR-19 SR-19 Figure 4-3	From CR-455 CR-48 SR-50	CR-48 CR-561 Simon Brown	Type Strategic Improvement* Strategic Improvement* Strategic Strategic	Timeframe 2036-2045 2036-2045				

Added #27 - Citrus Grove Road Phase II to Cost Feasible Plan Proiects





4-19

## 2045 LRTP Cost Feasible Capacity Projects (YOE)

Lake-Sumter MPO

2045 Capacity Projects: Fully Funded

zuto capacity ri ojects. rully rullieu																				
ID	Location	On Street	From Street	To Street	Mi.	Improv	PD&E Time	PD&E Cost (YOE)	PD&E Source	PE Time	PE Cost (YOE)	PD&E Source	ROW Time	ROW Cost (YOE)	ROW Source	CST Time	CST Cost (YOE)	CST Source	**CEI Cost (YOE)	Funded Level
Strate	egic Intermoda	al System (SIS) Projects		•			•													
1		SR-50	CR-565 (Villa City)	CR-565A (Montevista)	2.10	Realign	COMPLETE	\$ 1,603,000	SIS	COMPLETE	\$ 3,206,000	SIS	2020-2024	\$ 25,645,000	SIS	2026-2030	\$ 42,314,000	SIS	N/A	Fully Funded
		US-27	Florida's Turnpike Ramps - N	South of SR 19	4.71	4D-6D	2031-2035	\$ 9,378,000	SIS	2031-2035	\$ 5,348,000	SIS	2036-2045	\$ 62,092,000	SIS	2020-2030	\$ 106,522,000	SIS		Fully Funded
	Sumter	I-75	Florida's Turnpike	Sumter/Marion Co Line	6.95	MGLANE	2031-2035	\$ 3,920,000	SIS	2031-2035	\$ 12,400,000	SIS	2036-2045	\$ 51,250,000	SIS	2036-2045	\$ 410,000,000	SIS		Fully Funded
	Sumter	1-75	SR-44	Sumter/Marion Co Line	6.37	6D-8D	2031-2035	\$ 21,295,000	SIS	2031-2035	\$ 8,813,000	SIS	2036-2045	\$ 14,571,000	SIS	2036-2045	\$ 76,650,000	SIS		Fully Funded
							1												-	, ,
25		Florida's Turnpike	O'Brien Road	US 27	3.70	4D-8D	COMPLETE	\$ 3,700,000	PKYI	COMPLETE <sup>2</sup>	\$ 17,467,429	PKYI	2025	\$ 7,153,417	PKYI	2026-2030	\$ 101,880,784	PKBD	\$12,010,018	Fully Funded
State	Projects			-	_		-			-	-	-								
													2026-2030		OR					
5	Lake	SR-19	SR-50	CR-455	9.33	2U-4D	2026-2030	\$ 3,299,000	Prod. Sup.	2031-2035	\$ 7,748,000	Prod. Sup.		\$ 52,929,000	OR	2036-2045	\$ 96,840,000	OR	\$ 5,636,000	Fully Funded
													2036-2045	\$ 1,021,000	OR					
6	Lake	SR-44	SR-44 & Orange Ave	CR-46A	6.15	2U-4D	2025	\$ 1,960,000	Prod. Sup.	2026-2030	\$ 4,348,000	Prod. Sup.	2026-2030	\$ 34,787,000	OR	2036-2045	\$ 63,817,000	OR	\$ 3,714,000	Fully Funded
7	Lake	SR-44	US-441	E Orange Ave	2.10	2U-4D	COMPLETE	\$ 1,325,000	Prod. Sup.	COMPLETE	\$ 2,650,000	Prod. Sup.	2026-2030	\$ 1,287,000	OR	2036-2045	\$ 51,337,000	OR	\$ 2,988,000	Fully Funded
8	Sumter	SR-471	SR-48	US 301	7.17	2U-4D	2026-2030	\$ 1,385,000	Prod. Sup.	2026-2030	\$ 2,770,000	Prod. Sup.	2026-2030	\$ 19,392,000	OR	2036-2045	\$ 40,657,000	OR	\$ 2,366,000	Fully Funded
9	Lake	US-192	US-27	Orange/Lake County Line	1.04	Corr. Imp.	2025	\$ 107,000	Prod. Sup.	2026-2030	\$ 238,000	Prod. Sup.	2026-2030	\$ 1,900,000	OR	2026-2030	\$ 2,245,000	OR	\$ 131,000	Fully Funded
10	Lake	US-441 (SR-500)	Perkins Street	SR-44	1.71	4D-6D	COMPLETE	\$ 690,000	Prod. Sup.	COMPLETE	\$ 1,379,000	Prod. Sup.	COMPLETE	\$ 11,036,000	OR	2025	\$ 15,513,000	OR	\$ 903,000	Fully Funded
11		US-441 (SR-500)	SR-44	N of SR-46	2.39	4D-6D	COMPLETE		Prod. Sup.	COMPLETE		Prod. Sup.		\$ 2,209,000	OR	2026-2030	\$ 27,733,000	OR	\$ 1,614,000	5
		US-301	CR-525E	SR-44	5.43	2U-4D	COMPLETE	\$ 4,993,000		2026-2030	\$ 7,690,000	Prod. Sup.		\$ 25,456,000	OR	2031-2035	\$ 85,336,000	OR		Fully Funded
	Sumter	US-301	CR-470	CR-525E	2.32	2U-4D	2026-2030	\$ 9,406,000			\$ 2,772,000	Prod. Sup.		\$ 10,844,000	OR	2036-2045	\$ 40,721,000	OR		Fully Funded
	Sumter	US-301	@ CR-		N/A	Int. Imp.	2026-2030	\$ 338,000	Prod. Sup.	2026-2030	\$ 677,000	Prod. Sup.	2026-2030	\$ 5,415,000	OR	2030-2045	\$ 7,512,000	OR		Fully Funded
	Sumter	US-301	@ E CF		N/A	Int. Imp.	2026-2030	\$ 338,000	Prod. Sup.	2026-2030	\$ 677,000	Prod. Sup.	2026-2030	\$ 5,415,000	OR	2031-2035	\$ 7,512,000	OR		Fully Funded
	Lake/Sumter		rtation Systems/Autonomous, (				2020-2030	\$ 338,000	Prod. Sup.		\$ 90,000	Prod. Sup.	2020-2030	\$ 5,415,000 N/A	UK	2031-2035	\$ 7,512,000	OR		
			,							2025										Fully Funded
	Lake/Sumter	<b>.</b>	rtation Systems/Autonomous, (				2026-2030	\$ 183,000	Prod. Sup.	2026-2030	\$ 367,000	Prod. Sup.	•	N/A		2026-2030	\$ 3,666,000	OR	\$ 183,000	Fully Funded
	Lake/Sumter	° .	rtation Systems/Autonomous, (				2031-2035	\$ 315,000	Prod. Sup.	2031-2035		Prod. Sup.	•	N/A		2031-2035	\$ 6,309,000	OR		Fully Funded
	Lake/Sumter	Intelligent Transpor	rtation Systems/Autonomous, (	Connected, Electric, and Sha	ared Ve	hicles	2036-2045	\$ 1,070,000	Prod. Sup.	2036-2045	\$ 2,141,000	Prod. Sup.		N/A		2036-2045	\$ 21,405,000	OR	\$ 1,070,000	Fully Funded
	Projects			•	_	•	-			-	-									
16		CR-466A	E of Timbertop Ln	Poinsettia Ave	1.29	2U-4D	COMPLETE		OR	COMPLETE	\$ 722,000	-	COMPLETE		OR	2026-2030	\$ 9,010,000	OR		Fully Funded
17		CR-437 Realignment	Oak Tree Dr	SR-46	1.12	00-2U	COMPLETE	\$ 274,000	OR	2020-2024	\$ 874,000	OR	2031-2035	\$ 5,802,000	OR	2031-2035	\$ 8,035,000	OR	\$ 468,000	Fully Funded
18	Lake	CR-455/Hartle Rd	Lost Lake Rd	Good Hearth Blvd	1.02	2U-4D	COMPLETE	\$ 61,000	OR	COMPLETE	\$ 121,000	OR	COMPLETE	\$ 607,000	OR	2026-2030	\$ 1,515,000	OR	\$ 88,000	Fully Funded
19	Lake	CR-455/Hartle Rd	Hartwood Marsh	Lost Lake	2.16	00-2U	COMPLETE	\$ 651,000	OR	2025	\$ 744,000	OR	2031-2035	\$ 4,650,000	OR	2026-2030	\$ 16,241,000	OR	\$ 945,000	Fully Funded
20	Lake	Rolling Acres Rd	Co Rd 466	Griffin Ave	1.28	2U-4D	2026-2030	\$ 1,188,000	OR	2026-2030	\$ 849,000	OR	2025	\$ 3,825,000	OR	2036-2045	\$ 12,455,000	OR	\$ 725,000	Fully Funded
21	Lake	Round Lake Rd Ext. (A)	Wolf Branch Rd.	SR-44	2.61	00-4D	COMPLETE	\$ 1,070,000	OR	2020-2024	\$ 1,288,000	OR	2031-2035	\$ 9,445,000	OR	2036-2045	\$ 41,465,000	OR	\$ 2,413,000	Fully Funded
27	Lake	Citrus Grove Rd Phase II	E of US 27	Grassy Lake Rd	1.00	00-4D	COMPLETE	\$-		COMPLETE	\$-		COMPLETE	\$-		2021-2025	\$ 11,588,896	GR23/LF <sup>3</sup>		Fully Funded
2045 (	Capacity Proje	cts: Partially Funded (Map A	42)	•		-				-						-		-		
ID	Location	On Street	From Street	To Street	Mi.	Improv	PD&E Time	PD&E Cost	PD&E	PE Time	PE Cost	PD&E	ROW Time	ROW Cost	ROW	CST Timo	CST Cost	CST	CEI Cost	Funded Level
							nine	(YOE)	Source	nine	(YOE)	Source	nine	(YOE)	Source	Time	(YOE)	Source	(YOE)	
	Projects																			
22		SR-19	CR-455	CR-48		Strat. Imp.*		\$ 595,000	Prod. Sup.	2031-2035	\$ 775,000		2031-2035		OR		\$ 9,268,000	OR		Partially Funded
23		SR-19	CR-48	CR-561	4.76	Strat. Imp.*	COMPLETE	\$ -	Prod. Sup.	COMPLETE	\$ -	Prod. Sup.	2031-2035	\$ -	OR	2036-2045	\$ 11,225,000	OR	\$ 653,000	Partially Funded
	Projects																			
24		CR-33	SR-50	Simon Brown Rd	2.37	Strat. Imp.*	2025	\$ 595,000	Prod. Sup	2026-2030	\$ 660,000	Prod. Sup	2031-2035	\$ -	OR	2026-2030	\$ 6,237,000	OR	\$ 363,000	Partially Funded
		al System (SIS) Projects			2.07		2020	+ 0,0,000		2020 2000	+ 000,000		2001 2000	Ŧ	ÖN	_ 2020 2000	+ 0,207,000		+ 000,000	
	0		US 27	CD 470 Intersheres	0.00	4D-8D		\$ 3,700,000	PKYI	2026-2030	\$ 16,135,145	PKYI	2024 2020	\$ 4,259,438	PKYI		N1 / A	NI / A		Dortiolly Fundad
26		Florida's Turnpike		CR 470 Interchange	8.00	4D-8D	CONPLETE	\$ 3,700,000	PKYI	2020-2030	\$ 10,135,145	PKYI	2020-2030	→ 4,259,438	PKYI	IN/A	N/A	N/A	N/A	Partially Funded
		ty improvements to be dete	rminea																	
^ ^ CEI	provided by P	roduct Support																		

\*\*\*System-wide Improvements

Note: YOE costs were developed using inflation factors provided in FDOT Revenue Forecasting Guidebook. For Project ID #25, #26, and #27, present day cost (PDC) figures are also equal to year of expenditure (YOE) costs.

<sup>1</sup> Project was part of a single PD&E study, 423375-1 PD&E Widen TPK from SR 50 (Clermont) to I-75 (MP 272 – 309).

<sup>2</sup> Project design was included in, and funded with, 435786-1 Widen TPK from Minneola Interchange to O'Brien Road.

<sup>3</sup> Construction for Citrus Grove Road Phase II is funded by a combination of \$8,000,000 in GR23 funds and \$3,588,896 in local funds. All projects will use a combination of federal and state funding unless noted with an asterisk (\*). Projects noted with an asterisk (\*) will use local funds only.

Footnote #3 added to address combination of funding sources for construction

Added #27 - Citrus Grove Road Phase II to Cost Feasible Plan Projects

## 2045 LRTP Cost Feasible Capacity Projects (YOE)

Lake-Sumter MPO

#### State: Unfunded Needs

Priority*	ID	County	Jurisdiction	On Street	From Street	To Street	Mi.	Improvement
	25	Sumter	Other State	US-301	@ C	-472	N/A	Modify Intersection
	26	Lake	Other State	SR-44	@ U	IS-27	N/A	Modify Intersection
N/A	27	Sumter	Other State	SR-471	SR-50	SR-48	6.48	Widen to 4 Lanes
IN/A	28	Lake	SIS	Florida's Turnpike	@ U!	S-301	N/A	Modify Interchange
	29	Lake/Sumter	SIS	Florida's Turnpike	CR-470	I-75	11.90	Widen to 6 Lanes
	30	Lake/Sumter	SIS	SR-50	CR-478A	SR-33/CR-33	14.99	Widen to 4 Lanes

#### Lake County: Unfunded Needs

Priority*	ID	Jurisdiction	On Street	From Street	To Street	Mi.	Improvement	
	31	Non-State	Old 441 / CR-19A	@ Euc	lora Rd	N/A	Modify Intersection	
Tier 1	32	Non-State	Hartwood Marsh Rd	US-27	CR-455	2.17	Widen to 4 Lanes	
	<del>33</del>	Non-State	Citrus Grove Rd. (Phase II)	E of US-27	Grassy Lake Road	<del>1.00</del>	New 4 Lanes	
	34	Non-State	Hooks St Ext.	Hancock Rd	CR-455/Hartle Rd	1.47	New 2 Lanes	
	35	Non-State	CR-44	SR-44	US 441	15.39	Widen to 4 Lanes	
Tier 2	36	Non-State	Wellness Way	US-27	SR-429	3.59	New 4 Lanes	
	37	Non-State	Citrus Grove Rd. (Phase IV)	Hancock Rd	W of Turnpike Bridge	1.00	New 4 Lanes	
	38	Non-State	Citrus Grove Rd. (Phase V)	W of Turnpike Bridge	Blackstill Lake Rd	0.80	New 2 Lanes	
	39	Non-State	Round Lake Rd Ext. (B)	Orange/Lake Co Line	Wolf Branch Rd.	2.05	New 4 Lanes	
	40	Non-State	Micro Racetrack Rd. & Rolling Acres Rd.	CR-466A	US 27/US441	4.29	Widen to 4 Lanes	
	41	Non-State	CR-470	TPKE West Ramps	SR-33/CR-33	3.12	Widen to 4 Lanes	
	42	Non-State	CR-48	SR-33/CR-33	E of US-27 Bridge	1.26	Widen to 4 Lanes	
Tior 2	43	Non-State	CR-561	CR-448	SR-19	1.62	Widen to 4 Lanes	
Tier 3	44	Non-State	CR-561A	CR-565A	US-27	2.79	Widen to 4 Lanes	
	45	Non-State	CR-455 Extension	CFX Connector	Hartwood/Marsh Rd	5.55	New 4 Lanes	
	46	Non-State	Schofield Rd	US-27	SR-429	5.55	New 4 Lanes	
	47	Non-State	CR-561/561A	US-27	N Hancock Rd	2.37	Widen to 4 Lanes	
	48	Non-State	N Hancock Rd	Old Hwy 50 W	Turkey Farm Rd	2.00	Widen to 4 Lanes	

#### Sumter County: Unfunded Needs

Priority*	ID	Jurisdiction	On Street	From Street	To Street	Mi.	Improvement
	49	Non-State	Marsh Bend Trail (New Road)	US-301	Warm Springs Ave	4.78	New 2 Lanes
	50	Non-State	Corbin Trail (New Road)	Warm Springs Ave	E C-470	4.81	New 2 Lanes
	51	Non-State	Rd A (New Road)	E C-470	CR-48	6.62	New 2 Lanes
Tier 1	52	Non-State	Rd B (New Road)	SR-471	E C-470	6.68	New 2 Lanes
THEFT	53	Non-State	Rd C (New Road)	SR-471	E C-470	8.85	New 2 Lanes
	54	Non-State	Meggison Rd (New Road)	SR-44	E C-470	9.02	New 2 Lanes
	55	Non-State	Morse Blvd Ext. (New Road)	Meggison Rd	CR-468	1.08	New 2 Lanes
	56	Non-State	Buena Vista Blvd Ext.	Meggison Rd	SR-44	0.85	New 4 Lanes
	57	Non-State	Marsh Bend Trail	C470	Corbin Trail	2.68	Widen to 6 Lanes
	58	Non-State	E Co Rd 466	I-75	US-301	4.87	Widen to 4 Lanes
Tier 2	59	Non-State	CR-219	SR-44	CR-44A	1.08	Widen to 4 Lanes
	60	Non-State	CR-468/US-301	Commercial St	CR-507	3.12	Widen to 4 Lanes
	61	Non-State	CR-475	Old Airport Rd	CR-470	5.27	Widen to 4 Lanes

#### Lake and Sumter County: Unfunded Needs

Priority*	ID	Jurisdiction	On Street	From Street	To Street	Mi.	Improvement
N/A	62	Non-State	CR-470	SR-471 (CR-527)	Florida's Turnpike	9.02	Widen to 4 Lanes

Tier 1 projects will be given priority in investment decisions using local capital revenues. Tier 2 and Tier 3 projects will be considered for funding as funds becomes available.

from Unfunded Needs Projects

\*Priority is only specified for for non-state projects within a single county.

Removed - Citrus Grove Road Phase II

## 2045 LRTP Cost Feasible Capacity Projects (PDC)

Lake-Sumter MPO

2045 Capacity Projects: Fully Funded

ID	Location	On Street	From Street	To Street	Mi.	Improv	PD&E Time	PD&E Cost (PDC)	PD&E Source	PE Time	PE Cost (PDC)	PD&E Source	ROW Time	ROW Cost (PDC)	ROW Source	CST Time	CST Cost (PDC)	CST Source	**CEI Cost (PDC)	Funded Level
Strat	eaic Intermod	lal System (SIS) Projects																		
1	Lake	SR-50	CR-565 (Villa City)	CR-565A (Montevista)	2.10	Realign	COMPLETE	\$ 1,603,00	0 SIS	COMPLETE	\$ 3,206,000	SIS	2020-2024	\$ 25,645,000	SIS	2026-2030	\$ 32,056,000	SIS	N/A	Fully Funded
1			· · · · · · · · · · · · · · · · · · ·	. ,								-							-	,
2	Lake	US-27	· · · · ·	South of SR 19	4.71	4D-6D	2031-2035	\$ 6,050,00		2031-2035	\$ 3,450,000	SIS	2036-2045	\$ 30,289,000	SIS	2036-2045	\$ 51,962,000	SIS	N/A	Fully Funded
3	Sumter	I-75	Florida's Turnpike	Sumter/Marion Co Line	6.95	MGLANE	2031-2035	\$ 2,529,00		2031-2035	\$ 8,000,000	SIS	2036-2045	\$ 25,000,000	SIS	2036-2045	\$ 200,000,000	SIS	N/A	Fully Funded
4	Sumter	I-75	SR-44	Sumter/Marion Co Line	6.37	6D-8D	2031-2035	\$ 13,739,00		2031-2035	\$ 5,686,000	SIS	2036-2045	\$ 7,108,000	SIS	2036-2045	\$ 37,390,000	SIS	N/A	Fully Funded
25	Lake	Florida's Turnpike	O'Brien Road	US 27	3.70	4D-8D	COMPLETE	\$ 3,700,00	0 PKYI	COMPLETE <sup>2</sup>	\$ 17,467,429	PKYI	2025	\$ 7,153,417	PKYI	2026-2030	\$ 101,880,784	PKBD	\$12,010,018	Fully Funded
State	Projects																			
													2026-2030	\$ 5,345,000	OR					
5	Lake	SR-19	SR-50	CR-455	9.33	2U-4D	2026-2030	\$ 2,499,00	0 Prod. Sup.	2031-2035	\$ 4,999,000	Prod. Sup.	2031-2035	\$ 34,148,000	OR	2036-2045	\$ 47,239,000	OR	\$ 2,749,000	Fully Funded
													2036-2045	\$ 498,000	OR					-
6	Lake	SR-44	SR-44 & Orange Ave	CR-46A	6.15	2U-4D	2025	\$ 1,647,00	0 Prod. Sup.	2026-2030	\$ 3,294,000	Prod. Sup.	2026-2030	\$ 26,354,000	OR	2036-2045	\$ 31,130,000	OR	\$ 1.812.000	Fully Funded
7	Lake	SR-44	US-441	E Orange Ave	2.10	2U-4D	COMPLETE	\$ 1,325,00		COMPLETE	\$ 2,650,000	Prod. Sup.	2026-2030	\$ 975,000	OR	2036-2045	\$ 25,043,000	OR		Fully Funded
8	Sumter	SR-471	SR-48	US 301	7.17	20-1D 2U-4D	2026-2030	\$ 1,049,00		2026-2030	\$ 2,099,000	Prod. Sup.	2026-2030	\$ 14,691,000	OR	2036-2045	\$ 19,832,000	OR		Fully Funded
0	Lake	US-192	US-27		1.04	Corr. Imp.	2025	\$ 90,00		2026-2030	\$ 180,000	Prod. Sup.	2026-2030	\$ 1,440,000	OR	2026-2030	\$ 1,701,000	OR		Fully Funded
7				Orange/Lake County Line										1. 1	OR			OR		
10	Lake	US-441 (SR-500)	Perkins Street	SR-44	1.71	4D-6D	COMPLETE	\$ 690,00	-	COMPLETE	\$ 1,379,000	Prod. Sup.	COMPLETE	\$ 11,036,000	0.1	2025	\$ 13,036,000	-	\$ 759,000	Fully Funded
11	Lake	US-441 (SR-500)	SR-44	N of SR-46	2.39	4D-6D	COMPLETE	\$ 1,112,00		COMPLETE	\$ 2,223,000	Prod. Sup.	2020-2024	\$ 2,209,000	OR	2026-2030	\$ 21,010,000	OR		Fully Funded
12	Sumter	US-301	CR-525E	SR-44	5.43	2U-4D	COMPLETE	\$ 4,993,00		2026-2030	\$ 5,826,000	Prod. Sup.	2026-2030	\$ 19,285,000	OR	2031-2035	\$ 55,056,000	OR		Fully Funded
13	Sumter	US-301	CR-470	CR-525E	2.32	2U-4D	2026-2030	\$ 7,126,00		2026-2030	\$ 2,100,000	Prod. Sup.	2026-2030	\$ 8,215,000	OR	2036-2045	\$ 19,864,000	OR		Fully Funded
14	Sumter	US-301	@ CR-5	525E	N/A	Int. Imp.	2026-2030	\$ 256,00		2026-2030	\$ 513,000	Prod. Sup.	2026-2030	\$ 4,103,000	OR	2031-2035	\$ 4,846,000	OR		Fully Funded
15	Sumter	US-301	@ E CR	-462	N/A	Int. Imp.	2026-2030	\$ 256,00	0 Prod. Sup.	2026-2030	\$ 513,000	Prod. Sup.	2026-2030	\$ 4,103,000	OR	2031-2035	\$ 4,846,000	OR		Fully Funded
***	Lake/Sumter	Intelligent Transpo	rtation Systems/Autonomous, C	onnected, Electric, and Sha	ared Veh	icles	2025	\$ 38,00	0 Prod. Sup.	2025	\$ 76,000	Prod. Sup.		N/A		2025	\$ 759,000	OR	\$ 38,000	Fully Funded
***	Lake/Sumter	Intelligent Transpo	rtation Systems/Autonomous, C	onnected, Electric, and Sha	ared Veh	nicles	2026-2030	\$ 139,00	0 Prod. Sup.	2026-2030	\$ 278,000	Prod. Sup.		N/A		2026-2030	\$ 2,777,000	OR	\$ 139,000	Fully Funded
***	Lake/Sumter	Intelligent Transpo	rtation Systems/Autonomous, C	onnected, Electric, and Sha	ared Veh	nicles	2031-2035	\$ 204,00	0 Prod. Sup.	2031-2035	\$ 407,000	Prod. Sup.		N/A		2031-2035	\$ 4,070,000	OR	\$ 204,000	Fully Funded
***	Lake/Sumter	Intelligent Transpo	rtation Systems/Autonomous, C	onnected, Electric, and Sha	ared Veh	nicles	2036-2045	\$ 522,00	0 Prod. Sup.	2036-2045	\$ 1,044,000	Prod. Sup.		N/A		2036-2045	\$ 10,442,000	OR	\$ 522,000	Fully Funded
Local	Projects	j						, ,,,,											, ,,,,,,	, <b>,</b> , , , , , , , , , , , , , , , , ,
16	Lake	CR-466A	E of Timbertop Ln	Poinsettia Ave	1.29	2U-4D	COMPLETE	\$ 361,00	0 OR	COMPLETE	\$ 722,000	OR	COMPLETE	\$ 3,612,000	OR	2026-2030	\$ 6,826,000	OR	\$ 397.000	Fully Funded
17	Lake	CR-437 Realignment	Oak Tree Dr	SR-46	1.12	00-2U	COMPLETE	\$ 274,00		2020-2024	\$ 874,000	OR	2031-2035	\$ 3,743,000	OR	2020-2030	\$ 5,184,000	OR		Fully Funded
18	Lake	CR-455/Hartle Rd	Lost Lake Rd	Good Hearth Blvd	1.02	2U-4D	COMPLETE	\$ 61,00		COMPLETE	\$ 121,000	OR	COMPLETE	\$ 607,000	OR	2026-2030	\$ 1,148,000	OR		Fully Funded
19	Lake	CR-455/Hartle Rd	Hartwood Marsh	Lost Lake	2.16	00-2U	COMPLETE	\$ 651,00		2025	\$ 625,000	OR	2031-2035	\$ 3,000,000	OR		\$ 12,304,000	OR		Fully Funded
					-			· · · · ·								2026-2030				,
-	Lake	Rolling Acres Rd	Co Rd 466	Griffin Ave	1.28	2U-4D	2026-2030	\$ 900,00		2026-2030	\$ 643,000	OR	2025	\$ 3,215,000	OR	2036-2045	\$ 6,076,000	OR		Fully Funded
21	Lake	Round Lake Rd Ext. (A)	Wolf Branch Rd.	SR-44	2.61	00-4D	COMPLETE	\$ 1,070,00	0 OR	2020-2024	\$ 1,288,000	OR	2031-2035	\$ 6,094,000	OR	2036-2045	\$ 20,227,000	OR	\$ 1,177,000	Fully Funded
27	Lake	Citrus Grove Rd Phase II	E of US 27	Grassy Lake Rd	1.00	00-4D	COMPLETE	\$-		COMPLETE	\$-		COMPLETE	\$-		2021-2025	\$ 11,588,896	GR23/LF <sup>3</sup>	\$-	Fully Funded
2045	Capacity Proj	ects: Partially Funded					-									_				-
							PD&E	PD&E Cost	PD&E	PE	PE Cost	PD&E	ROW	ROW Cost	ROW	CST	CST Cost	CST	CEI Cost	
ID	Location	On Street	From Street	To Street	Mi.	Improv	Time	(PDC)	Source	Time	(PDC)	Source	Time	(PDC)	Source	Time	(PDC)	Source	(PDC)	Funded Level
State	Projects							()			( /			(/			( /		( /	
												1								
	Lake	SR-19	CR-455	CR-48		Strat. Imp.*		\$ 500,00	0 Prod. Sup.		\$ 500,000		2031-2035		OR	2036-2045	\$ 4,521,000	OR		Partially Funded
	Lake	SR-19	CR-48	CR-561	4.76	Strat. Imp.*	COMPLETE	\$-	Prod. Sup.	COMPLETE	\$ -	Prod. Sup.	2031-2035	\$-	OR	2036-2045	\$ 5,476,000	OR	\$ 319,000	Partially Funded
Local	Projects																			
24	Lake	CR-33	SR-50	Simon Brown Rd	2.37	Strat. Imp.*	2025	\$ 500,00	0 Prod. Sup.	2026-2030	\$ 500,000	Prod. Sup.	2031-2035	\$ -	OR	2026-2030	\$ 4,725,000	OR	\$ 275,000	Partially Funded
Strat	egic Intermod	lal System (SIS) Projects	-				-	-	· · ·				-	•		-				
	Lake		US 27	CR 470 Interchange	8.00	4D-8D	COMPLETE <sup>1</sup>	\$ 3,700,00	0 PKYI	2026-2030	\$ 16,135,145	PKYI	2026-2030	\$ 4,259,438	PKYI	N/A	N/A	N/A	N/A	Partially Funded
		city improvements to be deter		on 470 interchange	0.00	40-00		Ψ 3,700,00		2020-2030	ψ 10,155,145		2020-2030	Ψ 4,237,430	1 K H		W/A		IV/A	r ar tially r unueu
		5 1																		
		Product Support																		
* * * SI	/stem-wide Im	nprovements																		

\*\*\*System-wide Improvements

Note: For Project ID #25, #26, and #27, present day cost (PDC) figures are also equal to year of expenditure (YOE) costs.

<sup>1</sup> Project was part of a single PD&E study, 423375-1 PD&E Widen TPK from SR 50 (Clermont) to I-75 (MP 272 – 309).

<sup>2</sup> Project design was included in, and funded with, 435786-1 Widen TPK from Minneola Interchange to O'Brien Road.

<sup>3</sup> Construction for Citrus Grove Road Phase II is funded by a combination of \$8,000,000 in GR23 funds and \$3,588,896 in local funds. All projects will use a combination of federal and state funding unless noted with an asterisk (\*). Projects noted with an asterisk (\*) will use local funds only.

Added #27 - Citrus Grove Road Phase II to Cost Feasible Plan Projects

Footnote #3 added to address combination of funding sources for construction

## 2045 LRTP Cost Feasible Capacity Projects (PDC)

Lake-Sumter MPO

#### State: Unfunded Needs

Priority*	ID	County	Jurisdiction	On Street	From Street	To Street	Mi.	Improvement
	25	Sumter	Other State	US-301	@ C	-472	N/A	Modify Intersection
	26	Lake	Other State	SR-44	@ U	IS-27	N/A	Modify Intersection
N/A	27	Sumter	Other State	SR-471	SR-50	SR-48	6.48	Widen to 4 Lanes
IN/A	28	Lake	SIS	Florida's Turnpike	@ U!	S-301	N/A	Modify Interchange
	29	Lake/Sumter	SIS	Florida's Turnpike	CR-470	I-75	11.90	Widen to 6 Lanes
	30	Lake/Sumter	SIS	SR-50	CR-478A	SR-33/CR-33	14.99	Widen to 4 Lanes

#### Lake County: Unfunded Needs

Priority*	ID	Jurisdiction	On Street	From Street	To Street	Mi.	Improvement	
	31	Non-State	Old 441 / CR-19A	@ Euc	lora Rd	N/A	Modify Intersection	
Tier 1	32	Non-State	Hartwood Marsh Rd	US-27	CR-455	2.17	Widen to 4 Lanes	
	<del>33</del>	Non-State	Citrus Grove Rd. (Phase II)	E of US-27	Grassy Lake Road	<del>1.00</del>	New 4 Lanes	
	34	Non-State	Hooks St Ext.	Hancock Rd	CR-455/Hartle Rd	1.47	New 2 Lanes	~
	35	Non-State	CR-44	SR-44	US 441	15.39	Widen to 4 Lanes	N
Tier 2	36	Non-State	Wellness Way	US-27	SR-429	3.59	New 4 Lanes	
	37	Non-State	Citrus Grove Rd. (Phase IV)	Hancock Rd	W of Turnpike Bridge	1.00	New 4 Lanes	
	38	Non-State	Citrus Grove Rd. (Phase V)	W of Turnpike Bridge	Blackstill Lake Rd	0.80	New 2 Lanes	
	39	Non-State	Round Lake Rd Ext. (B)	Orange/Lake Co Line	Wolf Branch Rd.	2.05	New 4 Lanes	
	40	Non-State	Micro Racetrack Rd. & Rolling Acres Rd.	CR-466A	US 27/US441	4.29	Widen to 4 Lanes	
	41	Non-State	CR-470	TPKE West Ramps	SR-33/CR-33	3.12	Widen to 4 Lanes	
	42	Non-State	CR-48	SR-33/CR-33	E of US-27 Bridge	1.26	Widen to 4 Lanes	
Tier 3	43	Non-State	CR-561	CR-448	SR-19	1.62	Widen to 4 Lanes	
The S	44	Non-State	CR-561A	CR-565A	US-27	2.79	Widen to 4 Lanes	
	45	Non-State	CR-455 Extension	CFX Connector	Hartwood/Marsh Rd	5.55	New 4 Lanes	
	46	Non-State	Schofield Rd	US-27	SR-429	5.55	New 4 Lanes	
	47	Non-State	CR-561/561A	US-27	N Hancock Rd	2.37	Widen to 4 Lanes	
	48	Non-State	N Hancock Rd	Old Hwy 50 W	Turkey Farm Rd	2.00	Widen to 4 Lanes	

#### Sumter County: Unfunded Needs

Priority*	ID	Jurisdiction	On Street	From Street	To Street	Mi.	Improvement
	49	Non-State	Marsh Bend Trail (New Road)	US-301	Warm Springs Ave	4.78	New 2 Lanes
	50	Non-State	Corbin Trail (New Road)	Warm Springs Ave	E C-470	4.81	New 2 Lanes
	51	Non-State	Rd A (New Road)	E C-470	CR-48	6.62	New 2 Lanes
Tier 1	52	Non-State	Rd B (New Road)	SR-471	E C-470	6.68	New 2 Lanes
THEFT	53	Non-State	Rd C (New Road)	SR-471	E C-470	8.85	New 2 Lanes
	54	Non-State	Meggison Rd (New Road)	SR-44	E C-470	9.02	New 2 Lanes
	55	Non-State	Morse Blvd Ext. (New Road)	Meggison Rd	CR-468	1.08	New 2 Lanes
	56	Non-State	Buena Vista Blvd Ext.	Meggison Rd	SR-44	0.85	New 4 Lanes
	57	Non-State	Marsh Bend Trail	C470	Corbin Trail	2.68	Widen to 6 Lanes
	58	Non-State	E Co Rd 466	I-75	US-301	4.87	Widen to 4 Lanes
Tier 2	59	Non-State	CR-219	SR-44	CR-44A	1.08	Widen to 4 Lanes
	60	Non-State	CR-468/US-301	Commercial St	CR-507	3.12	Widen to 4 Lanes
	61	Non-State	CR-475	Old Airport Rd	CR-470	5.27	Widen to 4 Lanes

#### Lake and Sumter County: Unfunded Needs

Priority	ID	Jurisdiction	On Street	From Street	To Street	Mi.	Improvement
N/A	62	Non-State	CR-470	SR-471 (CR-527)	Florida's Turnpike	9.02	Widen to 4 Lanes

Tier 1 projects will be given priority in investment decisions using local capital revenues. Tier 2 and Tier 3 projects will be considered for funding as funds becomes available.

from Unfunded Needs Projects

\*Priority is only specified for for non-state projects within a single county.

Removed - Citrus Grove Road Phase II

### **Bicycle and Pedestrian Needs**

supporting the development of bicycle, pedestrian, and completed through FDOT's RRR program.

**Revised** - Complete Streets narrative has been updated to reflect status of of previous/ ongoing studies and augmented to reference The Lake~Sumter MPO has been actively ingaged in ic Complete Streets improvements that may be

facility improvements may be implemented as part of overall roadway improvement projects or as standalone projects. Considering the needs of cyclists and pedestrians was instrumental in the development of an LRTP.

On an annual basis, the Lake-Sumter MPO prioritizes bicycle, pedestrian, and, trails projects which may be eligible for funding. These projects are included in the List of Priority Projects (LOPP) which serves as the bridge between the 5-year program of projects funded in the TIP and the long range plans and programs supported by the MPO.

## **Complete Streets**

The MPO supports Complete Streets as an alternative transportation strategy to balance quality of life and mobility issues. Complete Streets are roadways designed to accommodate all users and may include elements such as sidewalks, bicycle lanes/paved shoulders, dedicated bus lanes, pedestrian crossings, and roundabouts. A number of Complete Streets studies in the planning area have been recently completed or are currently underway. These include: US 27 Traffic Calming & Complete Streets Study, US 301 Complete Streets Study (CR 466A to CR 44A), Central Avenue (SR 19) Corridor Planning Study, East Avenue Complete Streets Study, SR 50 Corridor Planning Study (Bloxam Ave. to 12th St. in Clermont), SR 471 in Webster, and Main Street in Leesburg. Additional corridors have been identified for similar studies, including SR 19 in Eustis, CR 435 in East Lake, Orange St. & Broad St. (SR 50) in Groveland, and CR 455 in Montverde. FDOT often implements Complete Streets improvements through its Resurfacing, Restoration, and Rehabilitation (RRR) program and associated design standards. An example of this is the anticipated improvements to US 301 in Wildwood from Lion Street to E. Kentucky Avenue.

### **Regional Trails**

The MPO continues to be a strong advocate of a robust regional trail system. There is an expanding trail network throughout the state and the MPO continues to plan for a series of paved multi-use trails that connect to other regional trails in Florida, including the Coast-to-Coast Trail, the Heart of Florida Loop, and the Wekiva Trail. The MPO's List of Priority Projects includes a combined list of all trail priorities in Tier 1 and Tier 2 with additions such as SUN Trail/Coast to Coast Connector trail segments and includes a separate ranking of trail projects as a group.

Figure 4-5 depicts existing, planned, programmed, and conceptual trail locations within the planning area, as well as unfunded gaps in the SUN Trail network. Appendix F includes planning level cost estimates for paved multi-use trails in the planning area.

### Safe Routes to School

The Safe Routes to School (SRTS) Program helps communities address school transportation needs while encouraging more students to walk or bicycle to school. The SRTS Program funds projects such as the construction and installation of sidewalks, shared-use paths, and other infrastructure enhancements. The MPO completed the Safe School Access Transportation Study (SSATS) which included the development of transportation master plans for each school in the study area, focusing on a 10-year planning horizon.





## Amendment # 2

APPROVED JUNE 22, 2022

AMENDMENT #1- SEPTEMBER 23, 2022
AMENDMENT #2- PENDING

Prepared for the Lake – Sumter Metropolitan Planning Organization 1300 Citizens Blvd., Suite 175 Leesburg, FL 34748



RON DESANTIS GOVERNOR 605 Suwannee Street JARED W. PERDUE, P.E. Tallahassee, FL 32399-0450 SECRETARY

> Kellie Smith, FDOT Kathy Alexander, FDOT Lisa Buscher, FDOT

C:

December 5, 2022

Lake-Sumter MPO ATTN: Michael Woods, Executive Director 1300 Citizens Blvd Suite #175 Leesburg FL 34748

#### RE: Request to Amend Fiscal Year (FY) 2022/23-2026/27 Transportation Improvement Program (TIP)

\*\*REVISED\*\*

Dear Mr. Woods:

The purpose of this letter is to request Lake-Sumter MPO amend the FY 2022/23-2026/27 TIP to add the project detailed below. This project received funding through an appropriation of Florida Legislature during the 2022 session and will need to be included in the TIP.

FM#	Project Description	Project Limits	Length	Phase	Fund Source	Amount	Fiscal Year
435541-3	Citrus Grove Road Phase II	E of US 27 to Grassy Lake Road	1 mile	CST	GR23 LF	\$8,000,000 <mark>\$3,588,896</mark>	2023

As always, feel free to contact the Liaison Group at <u>D5-MPOLiaisons@dot.state.fl.us</u> if you would like to discuss further.

Sincerely,

Raking thain

Rakinya Hinson MPO Liaison FDOT District Five

www.fdot.gov



RON DESANTIS GOVERNOR

#### Florida Department of Transportation 605 Suwannee Street Tallahassee, FL, 32399-0450

January 6, 2023

Lake-Sumter MPO ATTN: Michael Woods, Executive Director 1300 Citizens Blvd Suite #175 Leesburg FL 34748

#### RE: Request to Amend Fiscal Year (FY) 2022/23-2026/27 Transportation Improvement Program (TIP)

Dear Mr. Woods:

The purpose of this letter is to request Lake-Sumter MPO amend the FY 2022/23-2026/27 TIP to add the projects detailed below.

Projects #452508-2 and #452511-1 are transit projects funded though the 5310 program and typically managed by local agencies.

Project #452229-4 is an operational safety project to add rumble stripes at a various locations and roadways throughout Lake and Sumter counties as safety measures. This project is delivered using a districtwide contract and must be added to the TIP to receive authorization to use federal funding for the project. The design phase is programmed in FY 2023 and the construction phase is programmed in 2024.

Please use the information provided below to revise the TIP accordingly:

FM#	Project Description	Project Limits	Length	Phase	Fund Source	Amount	Fiscal Year
452508-2	5310 District Capital-Non Urban UZA- Building Blocks Ministries		N/A	CAP	DPTO DU LF Total	\$ 1,295 \$ 10,359 <u>\$ 1,295</u> <b>\$ 12,949</b>	2023
452511-1	5310 Operating-Non	N/A	N/A	OPS	DU LF	\$ 24,348 <u>\$ 24,348</u>	2023

www.fdot.gov

	Urban UZA- Lake County Board of County Commissioners				Total	\$ 48,696	
452229-4	SWRS – Districtwide Rumble Stripes Bundle 5D	N/A	137.104 miles	PE	ACSS DIH Total	\$75,000 <u>\$18,000</u> <b>\$93,000</b>	2023

As always, feel free to contact the Liaison Group at <u>D5-MPOLiaisons@dot.state.fl.us</u> if you would like to discuss further.

Sincerely,

Anna Taylor

Anna Taylor Government Liaison Administrator FDOT District Five

c: Kellie Smith, FDOT Katherine Alexander-Corbin, FDOT Jo Santiago, FDOT D5 MPO Liaisons D5 Work Program





**GR23** 

CST

### Lake-Sumter MPO 5-Year Transportation Improvement Program (TIP)

FY 2023 - 2027

FM #: 4355413

**DRAFT - Amendment #2** 

http://maps.google.com/maps?g=28.5983597751298.-81.738309358977 **TIP Information** SIS Project: Non-SIS FM Number: 4355413 **Project Name:** Citrus Grove Road Phase II **Project Segment:** From E of US 27 to Grassy Lake Road E of US 27 From: To: Grassy Lake Road Grove Rd **Begin Milepost:** N/A End Milepost: N/A Work Program Category: N/A Citrus Grov County: LAKE LRTP Page: N/A **Project Length:** 0.287 Miles Amended: Yes - Amendment Packet: 2 Work Description: Add Lanes And Reconstruct Roadway Capacity Projects (Non-SIS) Responsible Agency: FDOT **Project Description:** Citrus Grove Road Phase II Historical Cost: \$N/A TIP Cost: \$11,588,896 Future Cost: \$N/A Total Cost: \$11,588,896 **Cost by Year and Phase** PHASE FUND CODE FUNDING SOURCE **HISTORIC COST** 2023 2025 2026 **FUTURE COST** 2024 2027 TOTAL \$0.00 \$0.00 \$0.00 \$0.00 CST 1 F Local \$0.00 \$3,588,896.00 \$0.00 \$3,588,896.00

State 100%

\$0.00

\$8,000,000.00 \$0.00

\$0.00

\$0.00

\$0.00

\$0.00

\$8,000,000.00



PE

DIH

### Lake-Sumter MPO 5-Year Transportation Improvement Program (TIP) FY 2023 - 2027

FM #: 4522294

DRAFT - Amendment #2

TIP In	formation		SIS	6 Project: No	n-SIS			http://n	naps.google.com/ma	aps?q=28.7411(	045418019,-81.7661410053081
	FM Number:	4522294						/	H		
	Project Name:	SWRS – Districtwid	le Rumble Stripes	Bundle 5D							
F	Project Segment:	Various Locations a	and Roadways Tho	ughout Lake ar	nd Sumt	er Coun	ties	4-1	7		
	From:	N/A						y		Alexand	Eustis
	To:	N/A						5		TI	A
	Begin Milepost:	N/A						1		11	441
	End Milepost:	N/A						1			Lake
Work Pro	ogram Category:	N/A							11		Apopka
	County:	LSMPO						-			Orlando
	LRTP Page:	N/A						11.1	T	100	
	Project Length:	137.104 Miles						-			P
	Amended:	Yes - Amendment I	Packet: 2						A		Tart
W	ork Description:	Safety Project								The second second	Victor
Resp	onsible Agency:	FDOT						Si Si	afety/Operations/ <sup>-</sup>	TSMO Projects	Other Projects
Pro	ject Description:	Districtwide Rumble	e Stripes Bundle								
	Historical Cost:	1 1	TIP Cost: \$	93,000		Fu	ture Co	<mark>st:</mark> \$I	N/A	Total Co	<mark>st:</mark> \$93,000
	y Year and F										
		FUNDING SOURCE			2024	2025	2026		<b>FUTURE COST</b>	TOTAL	
PE	ACSS	Federal	\$0.00	\$75,000.00	\$0.00	\$0.00	\$0.00	\$0.00	\$0.00	\$75,000.00	

\$18,000.00 \$0.00 \$0.00 \$0.00 \$0.00 \$0.00

State 100%

\$0.00

Amended: N/A

TIP Web App: https://hdr.maps.arcqis.com/apps/webappviewer/index.html?id=c0d4337b7b834cbdbe1e71d305b68fb0

\$18,000.00



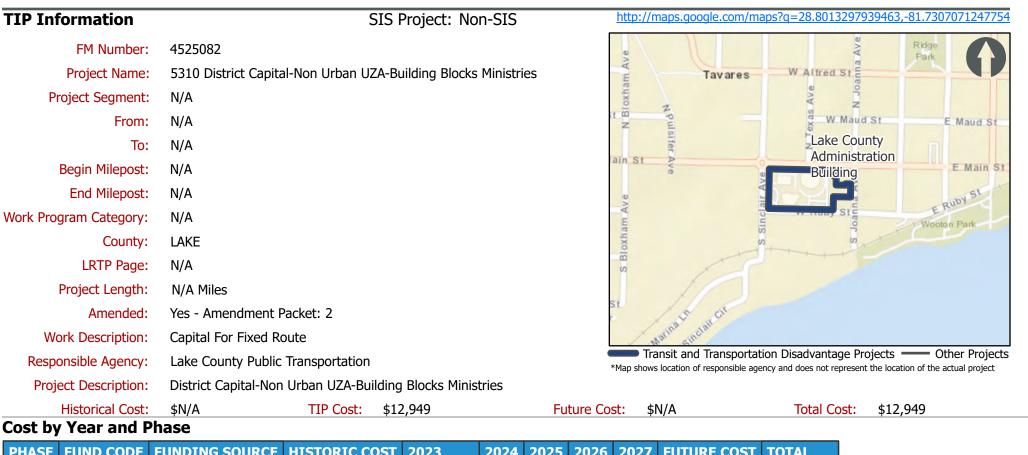
### Lake-Sumter MPO

5-Year Transportation Improvement Program (TIP)

DRAFT - Amendment #2

FM #: 4525082

FY 2023 - 2027



PHASE	FUND CODE	FUNDING SOURCE	HISTORIC COST	2023	2024	2025	2026	2027	<b>FUTURE COST</b>	TOTAL
CAP	DPTO	State 100%	\$0.00	\$1,295.00	\$0.00	\$0.00	\$0.00	\$0.00	\$0.00	\$1,295.00
CAP	DU	Federal	\$0.00	\$10,359.00	\$0.00	\$0.00	\$0.00	\$0.00	\$0.00	\$10,359.00
CAP	LF	Local	\$0.00	\$1,295.00	\$0.00	\$0.00	\$0.00	\$0.00	\$0.00	\$1,295.00



OPS

LF

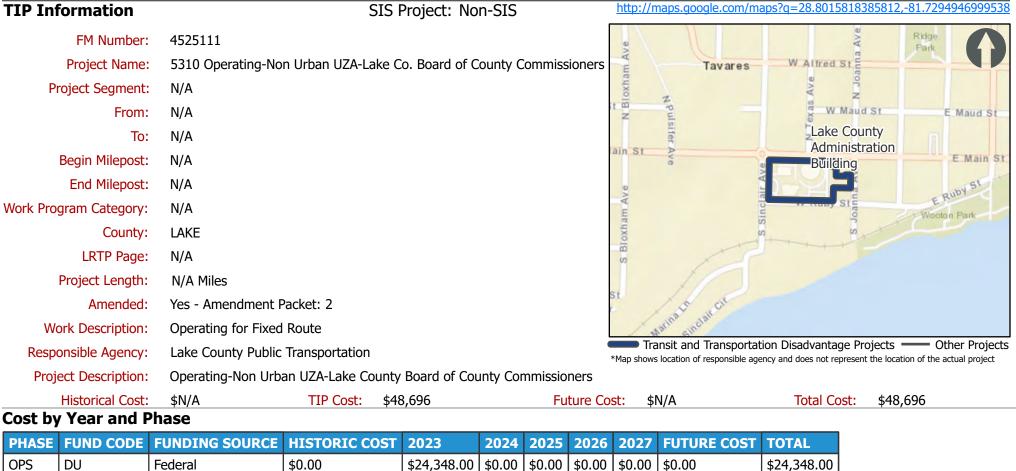
### Lake-Sumter MPO

FM #: 4525111

**DRAFT - Amendment #2** 

### 5-Year Transportation Improvement Program (TIP)

FY 2023 - 2027



\$0.00

Local

\$0.00

\$0.00 \$0.00

\$0.00

\$0.00

\$24,348.00

\$24,348.00



**Prepared for the Lake – Sumter Metropolitan Planning Organization** 1300 Citizens Blvd., Suite 175 Leesburg, FL 34748

Prepared by

FSS



# 2023 List of Priority Projects (LOPP)

# Technical Advisory Committee & Community Advisory Committee

**February 8, 2023** 



LOPP defines priorities considered for development of Five-Year Work Program/TIP that begins on...

# July 1 of the year following its approval

The 2023 LOPP will be used by FDOT to determine projects that might be added to the FY 2024/25 – 2028/29 Tentative Five-Year Work Program.

- Consider Outer Years
- Maintain Long-term View



# **2022 LOPP – Funding Recap**

## Based on the FDOT 2023/24 – 2027/28 Tentative Work Program:

# Lake County

- Top 20 #1: SR 50 Realignment (Groveland) \$14.7M for ROW in FY24 / \$9.85M in FY25
- **Top 20 #17:** Micro Racetrack Road \$450K for Design moved up to FY24 from FY26

## **Sumter County**

- Top 20 #2: US 301 Widening \$51M for ROW in FY24 / \$71.1M for CST in FY 24 and \$45.8M for CST in FY26
- **Top 20 #6:** US 301 Complete Streets (Wildwood) \$2M for Design in FY24
- **Top 20 #8:** CR 48 Safety Project \$1.6M for Design in FY24
- Bridges #1: Rehabilitation for Multiple Bridges \$717,289 for CST in FY24



# **2023 LOPP Development Schedule**

Call for Projects – Project Information Application (PIA) Submitted	By October 27, 2022 – January 13, 2023			
PIA Sufficiency Review	January 16 – March 16, 2023			
Technical Assistance Meetings with Sponsors	February 20-24, 2023			
Project Information Applications (PIA) Complete	March 17, 2023			
Prioritization Process and Draft Ranking Complete	March 31, 2023			
Draft LOPP Reviewed by Board/Committees	April 12 & April 26, 2023			
Final LOPP Reviewed by Board/Committees	June 14 & June 28, 2023			
MPO Submits Adopted LOPP to FDOT	By June 30, 2023			



# **Questions?**

DISTRICT 5



### TENTATIVE WORK PROGRAM PUBLIC HEARING REPORT

FISCAL YEAR 2024 TO FISCAL YEAR 2028

SUMMARY REPORT - LAKE COUNTY

AS OF 11/17/2022-10:33 AM SUBJECT TO CHANGE

FLORIDA DEPARTMENT OF TRANSPORTATION DISTRICT 5 PROJECTS FUNDED JULY 1, 2023 TO JUNE 30, 2028 VISIT US AT WWW.FDOT.GOV/WPPH/DISTRICT5

#### Draft Tentative Five-Year Work Program Public Hearing Summary Report - As of November 17, 2022

July 1, 2023 through June 30, 2028 Florida Department of Transportation - District Five

LAKE COUNTY					Fixed	Capital Outlay
451641-1 - FIRE ALARM SYSTEM	UPGRADE					
Type of Work: FIXED CAPITAL OU	ITLAY					
Phase	Funding Source	2024	2025	2026	2027	202
Construction	State	\$60,000				
Total for Project 451641-1		\$60,000				
451642-1 - IRRIGATION REPLACI Type of Work: FIXED CAPITAL OU						
Phase	Funding Source	2024	2025	2026	2027	202
Construction	State		\$75,000			
Total for Project 451642-1			\$75,000			
451643-1 - SECURITY - CAMERA Type of Work: FIXED CAPITAL OU						
Phase	Funding Source	2024	2025	2026	2027	202
Construction	State		\$40,000			
Total for Project 451643-1			\$40,000			
451644-1 - SECURITY - BOLLARD Type of Work: FIXED CAPITAL OU						
Phase	Funding Source	2024	2025	2026	2027	202
Construction	State					\$10,00
Total for Project 451644-1						\$10,00
<b>451645-1 - SECURITY - FENCING</b> Type of Work: FIXED CAPITAL OU						
Phase	Funding Source	2024	2025	2026	2027	202
Construction	State		\$70,000			
Total for Project 451645-1			\$70,000			
451646-1 - SECURITY - INTEGRA Type of Work: FIXED CAPITAL OU		I GATE				
Phase	Funding Source	2024	2025	2026	2027	202

Phase	Funding Source	2024	2025	2026	2027	2028
Construction	State		\$9,000			
Total for Project 451646-1			\$9,000			



LAKE COUNTY	LAKE COUNTY F										
451647-1 - SECURITY - RECEP Type of Work: FIXED CAPITAL											
Phase	Funding Source	2024	2025	2026	2027	2028					
Construction	State			\$90,000							
Total for Project 451647-1				\$90,000							

FDOT



438449-2 - LAKE-LEESBURG IN	ITL CONSTRUCT HANGAR PHA	SE 2				
Type of Work: AVIATION REVEN	UE/OPERATIONAL					
Phase	Funding Source	2024	2025	2026	2027	202
Capital	Local	\$180,000	2023	2020	2027	202
oupitui	State	\$720,000				
Total for Project 438449-2		\$900,000				
442484-1 - LAKE-LEESBURG IN	ITL LAND ACQUISITION					
Type of Work: AVIATION REVEN						
Phase	Funding Source	2024	2025	2026	2027	202
Capital	Local				\$125,000	
	State				\$500,000	
Total for Project 442484-1					\$625,000	
	ITL FUEL FARM CONSTRUCTIO	N				
	UE/OPERATIONAL					
Type of Work: AVIATION REVEN		2024	2025	2026	2027	202
Type of Work: AVIATION REVEN	UE/OPERATIONAL Funding Source Local	2024	<b>2025</b> \$250,000	<b>2026</b> \$100,000	2027	202
Type of Work: AVIATION REVEN	Funding Source	2024			2027	202
Type of Work: AVIATION REVEN Phase Capital Total for Project 444873-2	Funding Source	2024	\$250,000	\$100,000	2027	202
Type of Work: AVIATION REVEN Phase Capital	Funding Source	2024	\$250,000 \$1,000,000	\$100,000 \$400,000	2027	202
Type of Work: AVIATION REVEN Phase Capital <b>Total for Project 444873-2</b>	Funding Source Local State	2024	\$250,000 \$1,000,000	\$100,000 \$400,000	2027	202
Type of Work: AVIATION REVEN Phase Capital Total for Project 444873-2 444875-1 - LAKE-UMATILLA MU	Funding Source Local State UNI RELOCATE ROAD	2024	\$250,000 \$1,000,000	\$100,000 \$400,000	2027	202
Type of Work: AVIATION REVEN Phase Capital Total for Project 444873-2 444875-1 - LAKE-UMATILLA MU Type of Work: AVIATION PRESE	Funding Source Local State UNI RELOCATE ROAD RVATION PROJECT		\$250,000 \$1,000,000 <b>\$1,250,000</b>	\$100,000 \$400,000 <b>\$500,000</b>		
Type of Work: AVIATION REVEN Phase Capital Total for Project 444873-2 444875-1 - LAKE-UMATILLA MU Type of Work: AVIATION PRESE Phase	Funding Source Local State UNI RELOCATE ROAD RVATION PROJECT Funding Source	2024	\$250,000 \$1,000,000	\$100,000 \$400,000	2027	202
Type of Work: AVIATION REVEN Phase Capital Total for Project 444873-2 444875-1 - LAKE-UMATILLA MU Type of Work: AVIATION PRESE Phase	Funding Source Local State UNI RELOCATE ROAD RVATION PROJECT Funding Source Local		\$250,000 \$1,000,000 <b>\$1,250,000</b>	\$100,000 \$400,000 <b>\$500,000</b>	<b>2027</b> \$80,000	
Type of Work: AVIATION REVEN Phase Capital Total for Project 444873-2 144875-1 - LAKE-UMATILLA MU Type of Work: AVIATION PRESE Phase Capital	Funding Source Local State UNI RELOCATE ROAD RVATION PROJECT Funding Source		\$250,000 \$1,000,000 <b>\$1,250,000</b>	\$100,000 \$400,000 <b>\$500,000</b>	<b>2027</b> \$80,000 \$320,000	
Type of Work: AVIATION REVEN Phase Capital Total for Project 444873-2 444875-1 - LAKE-UMATILLA MU Type of Work: AVIATION PRESE Phase Capital	Funding Source Local State UNI RELOCATE ROAD RVATION PROJECT Funding Source Local		\$250,000 \$1,000,000 <b>\$1,250,000</b>	\$100,000 \$400,000 <b>\$500,000</b>	<b>2027</b> \$80,000	
Type of Work: AVIATION REVEN Phase Capital Total for Project 444873-2 444875-1 - LAKE-UMATILLA MU Type of Work: AVIATION PRESE Phase Capital Total for Project 444875-1	Funding Source         Local         State         JNI RELOCATE ROAD         RVATION PROJECT         Funding Source         Local         State		\$250,000 \$1,000,000 <b>\$1,250,000</b>	\$100,000 \$400,000 <b>\$500,000</b>	<b>2027</b> \$80,000 \$320,000	
Type of Work: AVIATION REVEN Phase Capital Total for Project 444873-2 444875-1 - LAKE-UMATILLA MU Type of Work: AVIATION PRESE Phase Capital Total for Project 444875-1 448010-1 - LEESBURG INTERNA	Funding Source         Local         State         UNI RELOCATE ROAD         RVATION PROJECT         Funding Source         Local         State		\$250,000 \$1,000,000 <b>\$1,250,000</b>	\$100,000 \$400,000 <b>\$500,000</b>	<b>2027</b> \$80,000 \$320,000	
Type of Work: AVIATION REVEN Phase Capital Total for Project 444873-2 444875-1 - LAKE-UMATILLA MU Type of Work: AVIATION PRESE Phase Capital Total for Project 444875-1 448010-1 - LEESBURG INTERNA Type of Work: AVIATION PRESE Phase	Funding Source         Local         State         UNI RELOCATE ROAD         RVATION PROJECT         Funding Source         Local         State		\$250,000 \$1,000,000 <b>\$1,250,000</b>	\$100,000 \$400,000 <b>\$500,000</b>	<b>2027</b> \$80,000 \$320,000	202
Type of Work: AVIATION REVEN Phase Capital Total for Project 444873-2 444875-1 - LAKE-UMATILLA MU Type of Work: AVIATION PRESE Phase Capital Total for Project 444875-1 448010-1 - LEESBURG INTERNA Type of Work: AVIATION PRESE Phase	Funding Source         Local         State         UNI RELOCATE ROAD         RVATION PROJECT         Funding Source         Local         State	2024	\$250,000 \$1,000,000 <b>\$1,250,000</b> <b>2025</b>	\$100,000 \$400,000 \$500,000 2026	<b>2027</b> \$80,000 \$320,000 <b>\$400,000</b>	
Type of Work: AVIATION REVEN Phase Capital Total for Project 444873-2 444875-1 - LAKE-UMATILLA MU Type of Work: AVIATION PRESE Phase Capital Total for Project 444875-1 448010-1 - LEESBURG INTERNA Type of Work: AVIATION PRESE Phase	Funding Source         Local         State         UNI RELOCATE ROAD         RVATION PROJECT         Funding Source         Local         State	2024	\$250,000 \$1,000,000 <b>\$1,250,000</b> <b>2025</b>	\$100,000 \$400,000 \$500,000 2026	<b>2027</b> \$80,000 \$320,000 <b>\$400,000</b>	202 202 202 \$405,00 \$9,00
Type of Work: AVIATION REVEN Phase Capital Total for Project 444873-2 H44875-1 - LAKE-UMATILLA MU Type of Work: AVIATION PRESE Phase Capital Total for Project 444875-1 H48010-1 - LEESBURG INTERNA Type of Work: AVIATION PRESE Phase	Funding Source         Local         State         UNI RELOCATE ROAD         RVATION PROJECT         Funding Source         Local         State	2024	\$250,000 \$1,000,000 <b>\$1,250,000</b> <b>2025</b>	\$100,000 \$400,000 \$500,000 2026	<b>2027</b> \$80,000 \$320,000 <b>\$400,000</b>	20: 20: \$405,00 \$9,00 \$36,00
Type of Work: AVIATION REVEN Phase Capital Total for Project 444873-2 444875-1 - LAKE-UMATILLA MU Type of Work: AVIATION PRESE Phase Capital	Funding Source         Local         State         JNI RELOCATE ROAD         RVATION PROJECT         Funding Source         Local         State	2024	\$250,000 \$1,000,000 <b>\$1,250,000</b> <b>2025</b>	\$100,000 \$400,000 \$500,000 2026	<b>2027</b> \$80,000 \$320,000 <b>\$400,000</b>	20: 20: 20: \$405,00 \$9,00



LAKE COUNTY	Freight Logistics And Passenger Operations Program: Aviation

#### 449782-1 - LAKE-UMATILLA MUNICIPAL AIRPORT HANGAR

Type of Work: AVIATION REVENUE/OPERATIONAL

Phase	Funding Source	2024	2025	2026	2027	2028
Capital	Local	\$303,000	\$80,000			
	State	\$1,220,000	\$320,000			
Total for Project 449782-1		\$1,523,000	\$400,000			

#### 449783-1 - LAKE-UMATILLA MUNICIPAL AIRPORT STORAGE HANGARS

Type of Work: AVIATION REVENUE/OPERATIONAL

Phase	Funding Source	2024	2025	2026	2027	2028
Capital	Local			\$125,000		
	State			\$500,000		
Total for Project 449783-1				\$625,000		



#### LAKE COUNTY

Freight Logistics And Passenger Operations Program: Transit

#### 414331-1 - LAKE-COUNTY CAPITAL FIXED ROUTE GRANT SECTION 5307

Type of Work: CAPITAL FOR FIXED ROUTE

Phase	Funding Source	2024	2025	2026	2027	2028
Capital	Federal	\$573,362				
	Local	\$143,341				
Total for Project 414331-1		\$716,703				

#### 414331-2 - LAKE-COUNTY CAPITAL GRANT SECTION 5307

Type of Work: CAPITAL FOR FIXED ROUTE

Phase	Funding Source	2024	2025	2026	2027	2028
Capital	Federal	\$3,943,560	\$4,061,867	\$4,061,867	\$4,061,867	\$4,061,867
	Local	\$985,890	\$1,015,467	\$1,015,467	\$1,015,467	\$1,015,467
Total for Project 414331-2		\$4,929,450	\$5,077,334	\$5,077,334	\$5,077,334	\$5,077,334

#### 442453-1 - LAKE-BLOCK GRANT OPERATING ASSISTANCE

Type of Work: OPERATING FOR FIXED ROUTE

Phase	Funding Source	2024	2025	2026	2027	2028
Operations	Local	\$913,254	\$936,378	\$964,469	\$993,403	
	State	\$913,254	\$936,378	\$964,469	\$993,403	
Total for Project 442453-1		\$1,826,508	\$1,872,756	\$1,928,938	\$1,986,806	

#### 442453-2 - LAKE-BLOCK GRANT OPERATING ASSISTANCE

Type of Work: OPERATING FOR FIXED ROUTE

	2024	2025	2026	2027	2028
al					\$1,023,205
e					\$1,023,205
					\$2,046,410

#### 442458-1 - LAKE-SECTION 5311 RURAL TRANSPORTATION

Type of Work: OPERATING/ADMIN. ASSISTANCE

Phase	Funding Source	2024	2025	2026	2027	2028
Operations	Federal	\$522,232	\$537,899	\$554,036	\$570,727	
	Local	\$522,232	\$537,899	\$554,036	\$570,727	
Total for Project 442458-1		\$1,044,464	\$1,075,798	\$1,108,072	\$1,141,454	

#### 444285-1 - LAKE-LAKE COUNTY FTA SECTION 5307 OPERATING FUNDS

Type of Work: OPERATING FOR FIXED ROUTE

Phase	Funding Source	2024	2025	2026	2027	2028
Operations	Federal	\$2,000,000	\$2,000,000	\$2,000,000	\$2,000,000	\$2,000,000
	Local	\$2,000,000	\$2,000,000	\$2,000,000	\$2,000,000	\$2,000,000
Total for Project 444285-1		\$4,000,000	\$4,000,000	\$4,000,000	\$4,000,000	\$4,000,000



LAKE COUNTY	Freight Logistics And Passenger

Freight Logistics And Passenger Operations Program: Transit

#### **452042-1 - PROGRAM 18 - SECTION 5311 CAPITAL-LAKE COUNTY BOCC** Type of Work: CAPITAL FOR FIXED ROUTE

Phase	Funding Source	2024	2025	2026	2027	2028
Capital	Federal	\$1,552,773		÷		
	Local	\$388,193				
Total for Project 452042-1		\$1,940,966				



227056-1 - SR 50/SR 33 FROM CF Type of Work: NEW ROAD CONST		(MONTEVISTA)				
Phase	Funding Source	2024	2025	2026	2027	202
Right of Way	Federal	\$982,476	\$6,248,964			
	R/W and Bridge Bonds	\$7,750,000				
	State	\$5,967,524	\$3,601,504			
Total for Project 427056-1		\$14,700,000	\$9,850,468			
<b>430975-3 - LAKE-WEKIVA TRAIL</b> Type of Work: BIKE PATH/TRAIL	FROM SR 46 TO HOJIN STREE	ET				
Phase	Funding Source	2024	2025	2026	2027	202
Construction	Federal		\$4,064,188			_*-
Total for Project 430975-3			\$4,064,188			
432332-1 - SR 19 FROM NORTH ( Type of Work: RESURFACING						
	Eunding Source	2024	2025	2026	2027	202
	Funding Source	-	2020		-	
	Federal	\$16,125,013	2020			
Construction Total for Project 432332-1	Federal State	\$16,125,013 \$10,280 <b>\$16,135,293</b>				
Construction Total for Project 432332-1 435859-5 - SR 50 FROM EAST OF	Federal State THE SUMTER/LAKE COUNTY	\$16,125,013 \$10,280 <b>\$16,135,293</b>				
Construction Total for Project 432332-1 435859-5 - SR 50 FROM EAST OF Type of Work: ADD LANES & REC	Federal State THE SUMTER/LAKE COUNTY	\$16,125,013 \$10,280 <b>\$16,135,293</b>	2025	2026	2027	202
Phase Construction Total for Project 432332-1 435859-5 - SR 50 FROM EAST OF Type of Work: ADD LANES & REC Phase Right of Way	Federal State THE SUMTER/LAKE COUNTY ONSTRUCT	\$16,125,013 \$10,280 <b>\$16,135,293</b> LINE TO CR 33			2027	202
Construction <b>Total for Project 432332-1</b> <b>435859-5 - SR 50 FROM EAST OF</b> Type of Work: ADD LANES & REC <b>Phase</b> Right of Way	Federal State THE SUMTER/LAKE COUNTY ONSTRUCT Funding Source	\$16,125,013 \$10,280 <b>\$16,135,293</b> LINE TO CR 33 2024	2025		2027	202
Construction Total for Project 432332-1 435859-5 - SR 50 FROM EAST OF Type of Work: ADD LANES & REC Phase Right of Way Total for Project 435859-5 439665-1 - ROLLING ACRES ROA Type of Work: ADD LANES & REC Phase	Federal State THE SUMTER/LAKE COUNTY ONSTRUCT Funding Source State AD FROM S OF CR466 TO N OF ONSTRUCT Funding Source	\$16,125,013 \$10,280 <b>\$16,135,293</b> LINE TO CR 33 2024 \$13,894,528 <b>\$13,894,528</b>	<b>2025</b> \$9,178,000	2026	2027	
Construction Total for Project 432332-1 435859-5 - SR 50 FROM EAST OF Type of Work: ADD LANES & REC Phase Right of Way Total for Project 435859-5 439665-1 - ROLLING ACRES ROA Type of Work: ADD LANES & REC Phase	Federal State THE SUMTER/LAKE COUNTY ONSTRUCT Funding Source State AD FROM S OF CR466 TO N OF ONSTRUCT Funding Source Federal	\$16,125,013 \$10,280 <b>\$16,135,293</b> LINE TO CR 33 2024 \$13,894,528 <b>\$13,894,528</b> US27/US441	<b>2025</b> \$9,178,000 <b>\$9,178,000</b>	2026 2026 \$450,000		202
Construction Total for Project 432332-1 435859-5 - SR 50 FROM EAST OF Type of Work: ADD LANES & REC Phase Right of Way Total for Project 435859-5 439665-1 - ROLLING ACRES ROA Type of Work: ADD LANES & REC Phase PD & E	Federal State THE SUMTER/LAKE COUNTY ONSTRUCT Funding Source State AD FROM S OF CR466 TO N OF ONSTRUCT Funding Source	\$16,125,013 \$10,280 <b>\$16,135,293</b> LINE TO CR 33 2024 \$13,894,528 <b>\$13,894,528</b> US27/US441	<b>2025</b> \$9,178,000 <b>\$9,178,000</b>	2026 2026 \$450,000 \$450,000		
Construction Total for Project 432332-1 435859-5 - SR 50 FROM EAST OF Type of Work: ADD LANES & REC Phase	Federal State THE SUMTER/LAKE COUNTY ONSTRUCT Funding Source State AD FROM S OF CR466 TO N OF ONSTRUCT Funding Source Federal	\$16,125,013 \$10,280 <b>\$16,135,293</b> LINE TO CR 33 2024 \$13,894,528 <b>\$13,894,528</b> US27/US441	<b>2025</b> \$9,178,000 <b>\$9,178,000</b>	2026 2026 \$450,000		
Construction Total for Project 432332-1 435859-5 - SR 50 FROM EAST OF Type of Work: ADD LANES & REC Phase Right of Way Total for Project 435859-5 439665-1 - ROLLING ACRES ROA Type of Work: ADD LANES & REC Phase PD & E Total for Project 439665-1 441393-1 - CR 437 FROM CENTR	Federal State THE SUMTER/LAKE COUNTY ONSTRUCT Funding Source State AD FROM S OF CR466 TO N OF ONSTRUCT Funding Source Federal Local AL AVE TO SR 46 IRUCTION	\$16,125,013 \$10,280 <b>\$16,135,293</b> LINE TO CR 33 2024 \$13,894,528 <b>\$13,894,528</b> US27/US441	2025 \$9,178,000 \$9,178,000	2026 2026 \$450,000 \$450,000		
Construction Total for Project 432332-1 435859-5 - SR 50 FROM EAST OF Type of Work: ADD LANES & REC Phase Right of Way Total for Project 435859-5 439665-1 - ROLLING ACRES ROA Type of Work: ADD LANES & REC Phase PD & E Total for Project 439665-1 441393-1 - CR 437 FROM CENTR Type of Work: NEW ROAD CONST Phase	Federal State THE SUMTER/LAKE COUNTY ONSTRUCT Funding Source State AD FROM S OF CR466 TO N OF ONSTRUCT Funding Source Federal Local AL AVE TO SR 46 IRUCTION Funding Source	\$16,125,013 \$10,280 \$16,135,293 LINE TO CR 33 2024 \$13,894,528 \$13,894,528 US27/US441 2024 2024	<b>2025</b> \$9,178,000 <b>\$9,178,000</b>	2026 2026 \$450,000 \$450,000		
Construction Total for Project 432332-1 435859-5 - SR 50 FROM EAST OF Type of Work: ADD LANES & REC Phase Right of Way Total for Project 435859-5 439665-1 - ROLLING ACRES ROA Type of Work: ADD LANES & REC Phase PD & E Total for Project 439665-1 441393-1 - CR 437 FROM CENTR Type of Work: NEW ROAD CONST Phase	Federal State State THE SUMTER/LAKE COUNTY ONSTRUCT Funding Source State AD FROM S OF CR466 TO N OF ONSTRUCT Funding Source Federal Local AL AVE TO SR 46 IRUCTION Funding Source Local	\$16,125,013 \$10,280 \$16,135,293 LINE TO CR 33 2024 \$13,894,528 \$13,894,528 US27/US441 2024 2024 \$1,250,000	2025 \$9,178,000 \$9,178,000	2026 \$450,000 \$450,000 \$900,000	2027	202
Construction Total for Project 432332-1 435859-5 - SR 50 FROM EAST OF Type of Work: ADD LANES & REC Phase Right of Way Total for Project 435859-5 439665-1 - ROLLING ACRES ROA Type of Work: ADD LANES & REC Phase PD & E	Federal State THE SUMTER/LAKE COUNTY ONSTRUCT Funding Source State AD FROM S OF CR466 TO N OF ONSTRUCT Funding Source Federal Local AL AVE TO SR 46 IRUCTION Funding Source	\$16,125,013 \$10,280 \$16,135,293 LINE TO CR 33 2024 \$13,894,528 \$13,894,528 US27/US441 2024 2024	2025 \$9,178,000 \$9,178,000	2026 \$450,000 \$450,000 \$900,000	2027	202



<b>141710-2 - ROUND LAKE ROAD F</b> Γγpe of Work: NEW ROAD CONST Phase Right of Way		Y LINE TO WOLF BRAI	NCH ROAD			
Phase						
Right of Way	Funding Source	2024	2025	2026	2027	202
light of Way	Local	2024	2025	\$4,821,765	2027	202
	State			\$4,178,235		
Fotal for Project 441710-2				\$9,000,000		
41781-1 - HARTWOOD MARSH F	RD FROM US 27 TO SAVANN/	A RIDGE LN (PROPOSE	D CR 455 EXT)			
Type of Work: ADD LANES & REC	ONSTRUCT	·				
Phase	Funding Source	2024	2025	2026	2027	202
Construction	Local				\$6,270,000	
	State				\$6,270,000	
Total for Project 441781-1					\$12,540,000	
445297-1 - SR 19 FROM NORTH (	OF STEVENS AVE TO CR 452					
Type of Work: RESURFACING						
Phase	Funding Source	2024	2025	2026	2027	202
Construction	Federal	\$5,025,191				
Total for Project 445297-1	State	\$20,560 <b>\$5,045,751</b>				
<b>145685-1 - SR 33 / CR 33 FROM P</b> Type of Work: SAFETY PROJECT	OLK CO. LINE TO SR 50					
Phase	Funding Source	2024	2025	2026	2027	202
Construction	Federal			\$6,366,990		
	State			\$10,900		
Fotal for Project 445685-1				\$6,377,890		
445686-1 - SR 19 / SR 44 @ ORAN						
Type of Work: SAFETY PROJECT						
Phase	Funding Source	2024	2025	2026	2027	202
Construction Fotal for Project 445686-1	Federal	\$1,909,796				
TOTAL TOT PTOJECT 445000-1		\$1,909,796				
<b>446547-1 - SR 500 (US 441) FROM</b> Type of Work: LANDSCAPING	/I LAKE ELLA RD TO AVENID/	A CENTRAL				
Phase	Funding Source	2024	2025	2026	2027	202
	State		\$187,016			
Construction Total for Project 446547-1			\$187,016			



LAKE COUNTY						Highways
47093-1 - SR 33 / SR 50 FROM W	OF GROVELAND BIFURCA	TION TO CRITTENDEN S	ST			
ype of Work: RESURFACING						
Phase	Funding Source	2024	2025	2026	2027	2028
Construction	State	\$2,216,359				
Total for Project 447093-1		\$2,216,359				
447098-1 - SR-25 FROM LAKE LC	UISA RD TO CLUSTER OAK	DRIVE				
Type of Work: RESURFACING						
Phase	Funding Source	2024	2025	2026	2027	202
Construction	Federal	\$12,594,832				
	State	\$20,560				
Total for Project 447098-1		\$12,615,392				
147410-1 - MICRO RACETRACK I	ROAD FROM CR 466A TO LA	KE ELLA ROAD				
ype of Work: PAVE SHOULDERS						
Phase	Funding Source	2024	2025	2026	2027	202
Preliminary Engineering	Federal	\$225,000				
	Local	\$225,000				
Total for Project 447410-1		\$450,000				
Total for Project 447410-1 447609-1 - CR 565/VILLA CITY RE		\$450,000				
- 447609-1 - CR 565/VILLA CITY RI		\$450,000 SOUTH OF US 27				
447609-1 - CR 565/VILLA CITY RE Type of Work: PAVE SHOULDERS Phase	Funding Source	\$450,000	2025	2026	2027	202
<b>147609-1 - CR 565/VILLA CITY RE</b> Type of Work: PAVE SHOULDERS <b>Phase</b> Construction		\$450,000 SOUTH OF US 27	\$3,325,187	2026	2027	202
	Funding Source	\$450,000 SOUTH OF US 27		2026	2027	202
447609-1 - CR 565/VILLA CITY RE Type of Work: PAVE SHOULDERS Phase Construction Total for Project 447609-1	Funding Source Federal	\$450,000 9 SOUTH OF US 27 2024	\$3,325,187 <b>\$3,325,187</b>	2026	2027	202
447609-1 - CR 565/VILLA CITY RE Fype of Work: PAVE SHOULDERS Phase Construction Fotal for Project 447609-1 447990-1 - BEVERLY SHORES NE	Funding Source Federal	\$450,000 9 SOUTH OF US 27 2024	\$3,325,187 <b>\$3,325,187</b>	2026	2027	202
447609-1 - CR 565/VILLA CITY RE Fype of Work: PAVE SHOULDERS Phase Construction Fotal for Project 447609-1 447990-1 - BEVERLY SHORES NE	Funding Source Federal	\$450,000 9 SOUTH OF US 27 2024	\$3,325,187 <b>\$3,325,187</b>	2026	2027	
447609-1 - CR 565/VILLA CITY RE Type of Work: PAVE SHOULDERS Phase Construction Total for Project 447609-1 447990-1 - BEVERLY SHORES NE Type of Work: SIDEWALK Phase Construction	Funding Source Federal EIGHBORHOOD SIDEWALK F	\$450,000 9 SOUTH OF US 27 2024 PROJECT AT VARIOUS I	\$3,325,187 \$3,325,187 LOCATIONS 2025			
447609-1 - CR 565/VILLA CITY RE Type of Work: PAVE SHOULDERS Phase Construction Fotal for Project 447609-1 447990-1 - BEVERLY SHORES NE Type of Work: SIDEWALK Phase Construction	Funding Source Federal EIGHBORHOOD SIDEWALK F Funding Source	\$450,000 9 SOUTH OF US 27 2024 PROJECT AT VARIOUS I	\$3,325,187 \$3,325,187		2027	
147609-1 - CR 565/VILLA CITY RE         Type of Work: PAVE SHOULDERS         Phase         Construction         Total for Project 447609-1         147990-1 - BEVERLY SHORES NE         Type of Work: SIDEWALK         Phase         Construction         Type of Work: SIDEWALK         Phase         Construction         Prese         Construction         Prese         Construction         Prese         Construction	Funding Source Federal EIGHBORHOOD SIDEWALK F Funding Source Federal	\$450,000 9 SOUTH OF US 27 2024 PROJECT AT VARIOUS I	\$3,325,187 \$3,325,187 LOCATIONS 2025		2027	
<b>147609-1 - CR 565/VILLA CITY RE</b> Type of Work: PAVE SHOULDERS <b>Phase</b> Construction	Funding Source Federal EIGHBORHOOD SIDEWALK F Funding Source Federal Federal M US-27 TO THE LAKE/ORAI	\$450,000 9 SOUTH OF US 27 2024 PROJECT AT VARIOUS I 2024	\$3,325,187 \$3,325,187 LOCATIONS 2025 \$35,000		<b>2027</b> \$489,752	
147609-1 - CR 565/VILLA CITY RE         Fype of Work: PAVE SHOULDERS         Phase         Construction         Fotal for Project 447609-1         147990-1 - BEVERLY SHORES NE         Fype of Work: SIDEWALK         Phase         Construction         Foral for Project 447609-1         1447990-1 - BEVERLY SHORES NE         Phase         Construction         Preliminary Engineering         Fotal for Project 447990-1         148733-1 - WELLNESS WAY FRO         Fype of Work: NEW ROAD CONST	Funding Source Federal EIGHBORHOOD SIDEWALK F Funding Source Federal Federal M US-27 TO THE LAKE/ORAN RUCTION	\$450,000 9 SOUTH OF US 27 2024 PROJECT AT VARIOUS I 2024 NGE COUNTY LINE	\$3,325,187 \$3,325,187 LOCATIONS 2025 \$35,000 \$35,000	2026	<b>2027</b> \$489,752 <b>\$489,752</b>	202
447609-1 - CR 565/VILLA CITY RE Fype of Work: PAVE SHOULDERS Phase Construction Fotal for Project 447609-1 447990-1 - BEVERLY SHORES NE Fype of Work: SIDEWALK Phase Construction Preliminary Engineering Fotal for Project 447990-1 448733-1 - WELLNESS WAY FRO Fype of Work: NEW ROAD CONST Phase	Funding Source Federal EIGHBORHOOD SIDEWALK F Funding Source Federal Federal M US-27 TO THE LAKE/ORAI RUCTION Funding Source	\$450,000 9 SOUTH OF US 27 2024 PROJECT AT VARIOUS I 2024 NGE COUNTY LINE 2024	\$3,325,187 \$3,325,187 LOCATIONS 2025 \$35,000		<b>2027</b> \$489,752	202
447609-1 - CR 565/VILLA CITY RE         Type of Work: PAVE SHOULDERS         Phase         Construction         Total for Project 447609-1         447990-1 - BEVERLY SHORES NE         Type of Work: SIDEWALK         Phase         Construction         Prevention         Construction         Project 447609-1         447990-1 - BEVERLY SHORES NE         Phase         Construction         Preliminary Engineering         Total for Project 447990-1         448733-1 - WELLNESS WAY FRO	Funding Source Federal EIGHBORHOOD SIDEWALK F Funding Source Federal Federal M US-27 TO THE LAKE/ORAN RUCTION	\$450,000 9 SOUTH OF US 27 2024 PROJECT AT VARIOUS I 2024 NGE COUNTY LINE	\$3,325,187 \$3,325,187 LOCATIONS 2025 \$35,000 \$35,000	2026	<b>2027</b> \$489,752 <b>\$489,752</b>	202



LAKE COUNTY						Highways
48734-1 - HOOKS ST FROM HAN	NCOCK RD TO CR-455/HARTL	E RD				
Type of Work: NEW ROAD CONST	FRUCTION					
Phase	Funding Source	2024	2025	2026	2027	2028
Construction	Local	\$2,500,000	2025	2020	2021	2020
	State	\$2,500,000				
Total for Project 448734-1		\$5,000,000				
448735-1 - SR 500 FROM MILLS S	ST TO COLLEGE DR					
Type of Work: RESURFACING						
Phase	Funding Source	2024	2025	2026	2027	2028
Construction	Federal		\$10,125,583			
	Local		\$25,111			
	State		\$835,386			
Total for Project 448735-1			\$10,986,080			
448739-1 - SR-44 FROM W MAIN	ST TO WEST OF TAFFY I N					
Type of Work: RESURFACING						
Phase	Funding Source	2024	2025	2026	2027	2028
<b>0</b> 1 1	Federal		\$2,432,656			
Construction	reactai					
Construction	State		\$294,630			
Construction Total for Project 448739-1						
			\$294,630			
Total for Project 448739-1	State		\$294,630			
Total for Project 448739-1 448764-1 - SR 530 / US 192 FROM	State	OUNTY LINE	\$294,630			
<b>Total for Project 448739-1</b> <b>448764-1 - SR 530 / US 192 FROM</b> Type of Work: RESURFACING	State I SR 25 / US 27 TO ORANGE C		\$294,630 <b>\$2,727,286</b>	2026	2027	2028
Total for Project 448739-1 448764-1 - SR 530 / US 192 FROM Type of Work: RESURFACING Phase	State I SR 25 / US 27 TO ORANGE C Funding Source	OUNTY LINE 2024	\$294,630 <b>\$2,727,286</b> 2025	2026	2027	2028
<b>Total for Project 448739-1</b> 448764-1 - SR 530 / US 192 FROM Type of Work: RESURFACING Phase	State I SR 25 / US 27 TO ORANGE C		\$294,630 <b>\$2,727,286</b> <b>2025</b> \$3,654,889	2026	2027	2028
Total for Project 448739-1 448764-1 - SR 530 / US 192 FROM Type of Work: RESURFACING Phase Construction	State I SR 25 / US 27 TO ORANGE C Funding Source Federal		\$294,630 \$2,727,286 2025 \$3,654,889 \$344,368	2026	2027	2028
Total for Project 448739-1 448764-1 - SR 530 / US 192 FROM Type of Work: RESURFACING Phase Construction	State I SR 25 / US 27 TO ORANGE C Funding Source Federal		\$294,630 <b>\$2,727,286</b> <b>2025</b> \$3,654,889	2026	2027	2028
Total for Project 448739-1 448764-1 - SR 530 / US 192 FROM Type of Work: RESURFACING Phase Construction Total for Project 448764-1	State A SR 25 / US 27 TO ORANGE C Funding Source Federal State		\$294,630 \$2,727,286 2025 \$3,654,889 \$344,368	2026	2027	2028
Total for Project 448739-1           448764-1 - SR 530 / US 192 FROM           Type of Work: RESURFACING           Phase           Construction           Total for Project 448764-1           448769-1 - SR-25 FROM CR-33 TO	State A SR 25 / US 27 TO ORANGE C Funding Source Federal State		\$294,630 \$2,727,286 2025 \$3,654,889 \$344,368	2026	2027	2028
Total for Project 448739-1 448764-1 - SR 530 / US 192 FROM Type of Work: RESURFACING Phase Construction Total for Project 448764-1 448769-1 - SR-25 FROM CR-33 TC Type of Work: RESURFACING Phase	State A SR 25 / US 27 TO ORANGE C Funding Source Federal State D MIDDLESEX RD Funding Source		\$294,630 \$2,727,286 2025 \$3,654,889 \$344,368 \$3,999,257 2025	2026	2027	
Total for Project 448739-1 448764-1 - SR 530 / US 192 FROM Type of Work: RESURFACING Phase Construction Total for Project 448764-1 448769-1 - SR-25 FROM CR-33 TC Type of Work: RESURFACING Phase	State	2024	\$294,630 \$2,727,286 2025 \$3,654,889 \$344,368 \$3,999,257 2025 \$4,624,591			
Total for Project 448739-1 448764-1 - SR 530 / US 192 FROM Type of Work: RESURFACING Phase Construction Total for Project 448764-1 448769-1 - SR-25 FROM CR-33 TC Type of Work: RESURFACING Phase Construction	State A SR 25 / US 27 TO ORANGE C Funding Source Federal State D MIDDLESEX RD Funding Source	2024	\$294,630 <b>\$2,727,286</b> <b>2025</b> \$3,654,889 \$344,368 <b>\$3,999,257</b> <b>2025</b> \$4,624,591 \$1,438,865			2028
<b>Total for Project 448739-1</b> 448764-1 - SR 530 / US 192 FROM Type of Work: RESURFACING Phase	State	2024	\$294,630 \$2,727,286 2025 \$3,654,889 \$344,368 \$3,999,257 2025 \$4,624,591			
Total for Project 448739-1 448764-1 - SR 530 / US 192 FROM Type of Work: RESURFACING Phase Construction Total for Project 448764-1 448769-1 - SR-25 FROM CR-33 TC Type of Work: RESURFACING Phase Construction	State	2024	\$294,630 <b>\$2,727,286</b> <b>2025</b> \$3,654,889 \$344,368 <b>\$3,999,257</b> <b>2025</b> \$4,624,591 \$1,438,865			
Total for Project 448739-1 448764-1 - SR 530 / US 192 FROM Type of Work: RESURFACING Phase Construction Total for Project 448764-1 448769-1 - SR-25 FROM CR-33 TC Type of Work: RESURFACING Phase Construction	State  A SR 25 / US 27 TO ORANGE C  Funding Source  Federal State  D MIDDLESEX RD  Funding Source  Federal State	2024	\$294,630 <b>\$2,727,286</b> <b>2025</b> \$3,654,889 \$344,368 <b>\$3,999,257</b> <b>2025</b> \$4,624,591 \$1,438,865			
Total for Project 448739-1         448764-1 - SR 530 / US 192 FROM         Type of Work: RESURFACING         Phase         Construction         Total for Project 448764-1         448769-1 - SR-25 FROM CR-33 TO         Type of Work: RESURFACING         Phase         Construction         Total for Project 448764-1         448769-1 - SR-25 FROM CR-33 TO         Type of Work: RESURFACING         Phase         Construction         Total for Project 448769-1         448876-1 - SR 19 FROM FLORIDA         Type of Work: SIDEWALK	State  A SR 25 / US 27 TO ORANGE C  Funding Source  Federal State  D MIDDLESEX RD  Funding Source  Federal State  A AVE TO LAKEVIEW AVE	2024	\$294,630 \$2,727,286 2025 \$3,654,889 \$344,368 \$3,999,257 2025 \$4,624,591 \$1,438,865 \$6,063,456	2026	2027	2028
Total for Project 448739-1         448764-1 - SR 530 / US 192 FROM         Type of Work: RESURFACING         Phase         Construction         Total for Project 448764-1         448769-1 - SR-25 FROM CR-33 TO         Type of Work: RESURFACING         Phase         Construction         Total for Project 448764-1         448769-1 - SR-25 FROM CR-33 TO         Type of Work: RESURFACING         Phase         Construction         Total for Project 448769-1         448876-1 - SR 19 FROM FLORIDA         Type of Work: SIDEWALK         Phase	State  AVE TO LAKEVIEW AVE  Funding Source  Funding Source  Funding Source  Funding Source  State  State State State  State  State State State State State State State State State State State State State State State State State State State State State State State State State State State State State State State State State State State State State State State State State State State State State State State State State State State State State State S	2024	\$294,630 \$2,727,286 2025 \$3,654,889 \$344,368 \$3,999,257 2025 \$4,624,591 \$1,438,865			
Total for Project 448739-1         448764-1 - SR 530 / US 192 FROM         Type of Work: RESURFACING         Phase         Construction         Total for Project 448764-1         448769-1 - SR-25 FROM CR-33 TO         Type of Work: RESURFACING         Phase         Construction         Total for Project 448764-1         448769-1 - SR-25 FROM CR-33 TO         Type of Work: RESURFACING         Phase         Construction         Total for Project 448769-1         448876-1 - SR 19 FROM FLORIDA	State  A SR 25 / US 27 TO ORANGE C  Funding Source  Federal State  D MIDDLESEX RD  Funding Source  Federal State  A AVE TO LAKEVIEW AVE	2024	\$294,630 \$2,727,286 2025 \$3,654,889 \$344,368 \$3,999,257 2025 \$4,624,591 \$1,438,865 \$6,063,456	2026	2027	2028



LAKE COUNTY						Highways
449454-1 - HAMMOCK RIDGE RD	O ROUNDABOUT					
Type of Work: ROUNDABOUT						
Phase	Funding Source	2024	2025	2026	2027	2028
Preliminary Engineering	Federal			\$375,000		
	Local			\$375,000		
Total for Project 449454-1				\$750,000		
449792-1 - SR 40 / ASTOR BRIDG	GE # 110077 STRUCTURE MAIN	TENANCE				
Type of Work: BRIDGE-REPAIR/R	EHABILITATION					
Phase	Funding Source	2024	2025	2026	2027	2028
	State	\$4,677,400				
Construction	Jiale	φ1,011,100				
Construction Total for Project 449792-1 449856-1 - US 441 NB OVER CR 2 Type of Work: BRIDGE-REPAIR/R	25 BRIDGE 110034 & US 27 OV	\$4,677,400	0036			
Total for Project 449792-1 449856-1 - US 441 NB OVER CR 2 Type of Work: BRIDGE-REPAIR/R Phase Construction	25 BRIDGE 110034 & US 27 OV	\$4,677,400	2025	2026	2027	2028
Total for Project 449792-1 449856-1 - US 441 NB OVER CR 2 Type of Work: BRIDGE-REPAIR/R Phase	25 BRIDGE 110034 & US 27 OV EHABILITATION Funding Source	\$4,677,400 /ER US 192 BRIDGE 110 2024		2026	2027	2028
Total for Project 449792-1 449856-1 - US 441 NB OVER CR 2 Type of Work: BRIDGE-REPAIR/R Phase Construction Total for Project 449856-1	25 BRIDGE 110034 & US 27 OV EEHABILITATION Funding Source State	\$4,677,400 /ER US 192 BRIDGE 110 2024 \$289,964 \$289,964		2026	2027	2028
Total for Project 449792-1 449856-1 - US 441 NB OVER CR 2 Type of Work: BRIDGE-REPAIR/R Phase Construction	25 BRIDGE 110034 & US 27 OV EEHABILITATION Funding Source State	\$4,677,400 /ER US 192 BRIDGE 110 2024 \$289,964 \$289,964		2026	2027	2028
Total for Project 449792-1 449856-1 - US 441 NB OVER CR 2 Type of Work: BRIDGE-REPAIR/R Phase Construction Total for Project 449856-1 450580-1 - SR 500 / US 441 / NOR Type of Work: RESURFACING	25 BRIDGE 110034 & US 27 OV EEHABILITATION Funding Source State	\$4,677,400 /ER US 192 BRIDGE 110 2024 \$289,964 \$289,964		2026	2027	
Total for Project 449792-1 449856-1 - US 441 NB OVER CR 2 Type of Work: BRIDGE-REPAIR/R Phase Construction Total for Project 449856-1 450580-1 - SR 500 / US 441 / NOR Type of Work: RESURFACING Phase	25 BRIDGE 110034 & US 27 OV REHABILITATION Funding Source State RTH BLVD FROM LEE RD TO N	\$4,677,400 VER US 192 BRIDGE 110 2024 \$289,964 \$289,964 \$289,964	2025			
Total for Project 449792-1 449856-1 - US 441 NB OVER CR 2 Type of Work: BRIDGE-REPAIR/R Phase Construction Total for Project 449856-1 450580-1 - SR 500 / US 441 / NOR Type of Work: RESURFACING Phase Construction	25 BRIDGE 110034 & US 27 OV EEHABILITATION Funding Source State RTH BLVD FROM LEE RD TO N Funding Source	\$4,677,400 VER US 192 BRIDGE 110 2024 \$289,964 \$289,964 \$289,964	2025	2026		
Total for Project 449792-1 449856-1 - US 441 NB OVER CR 2 Type of Work: BRIDGE-REPAIR/R Phase Construction Total for Project 449856-1 450580-1 - SR 500 / US 441 / NOR Type of Work: RESURFACING Phase Construction Preliminary Engineering	25 BRIDGE 110034 & US 27 OV REHABILITATION Funding Source State RTH BLVD FROM LEE RD TO N Funding Source Federal	\$4,677,400 VER US 192 BRIDGE 110 2024 \$289,964 \$289,964 \$289,964 \$289,964 2024	2025	2026		
Total for Project 449792-1 449856-1 - US 441 NB OVER CR 2 Type of Work: BRIDGE-REPAIR/R Phase Construction Total for Project 449856-1 450580-1 - SR 500 / US 441 / NOR	25 BRIDGE 110034 & US 27 OV REHABILITATION Funding Source State RTH BLVD FROM LEE RD TO N Funding Source Federal Federal Federal	\$4,677,400 VER US 192 BRIDGE 110 2024 \$289,964 \$289,964 \$289,964 \$289,964 2024	2025	<b>2026</b> \$425,600		2028

#### 450581-1 - SR 500 FROM LAKESHORE BLVD TO LAKE EUSTIS DR

Type of Work: RESURFACING

Phase	Funding Source	2024	2025	2026	2027	2028
Construction	Federal			\$381,737		
Preliminary Engineering	Federal	\$650,000				
Construction	State			\$3,101,204		
Preliminary Engineering	State	\$10,000				
Total for Project 450581-1		\$660,000		\$3,482,941		



LAKE COUNTY						Highways			
450584-1 - SR 44 / MAIN ST. / SR 500 AT INTERSECTION CR 473(CREEK RD/BLUEGILL DR) Type of Work: TRAFFIC SIGNAL UPDATE									
Phase	Funding Source	2024	2025	2026	2027	202			
Construction	Federal			\$731,390					
Preliminary Engineering	Federal	\$500,000							
Construction	State			\$10,900					
Preliminary Engineering	State	\$10,000							
Total for Project 450584-1		\$510,000		\$742,290					
450740-1 - SR 25 FROM SR 50 T Type of Work: RESURFACING	O CR 561A / SOUTHERN BREE	ZE DR							
Phase	Funding Source	2024	2025	2026	2027	202			

Phase	Funding Source	2024	2025	2026	2027	2028
Construction	Federal			\$3,758,211		
Preliminary Engineering	Federal	\$1,850,000				
Construction	State			\$8,563,228		
Preliminary Engineering	State	\$10,000				
Total for Project 450740-1		\$1,860,000		\$12,321,439		

#### 452218-1 - LAKE COUNTY V-ZERO

Type of Work: ATMS - ARTERIAL TRAFFIC MGMT

Phase	Funding Source	2024	2025	2026	2027	2028
Capital	State			\$25,000	·	
Construction	State		\$1,345,580			
Preliminary Engineering	State	\$260,000				
Total for Project 452218-1		\$260,000	\$1,345,580	\$25,000		



LAKE COUNTY						Maintenance
Type of Work: ROUTINE MAINTENANCE						
Phase	Funding Source	2024	2025	2026	2027	2028
Bridge/Roadway/Contract Maintenance	State	\$1,704,389	\$1,600,000	\$1,600,000	\$1,600,000	\$1,600,000
Total for Project 244754-3		\$1,704,389	\$1,600,000	\$1,600,000	\$1,600,000	\$1,600,000
413615-1 - LIGHTING AGREEMENTS						
Type of Work: LIGHTING						
Phase	Funding Source	2024	2025	2026	2027	2028
Bridge/Roadway/Contract Maintenance	State	\$430,595	\$443,516	\$456,818	\$454,079	
Total for Project 413615-1		\$430,595	\$443,516	\$456,818	\$454,079	
417199-1 - LADY LAKE MEMORANDUN Type of Work: ROUTINE MAINTENANCE						
Phase	Funding Source	2024	2025	2026	2027	2028
Bridge/Roadway/Contract Maintenance	State				\$21,505	\$21,50
Total for Project 417199-1					\$21,505	\$21,50
418106-1 - LAKE PRIMARY IN-HOUSE Type of Work: ROUTINE MAINTENANCE						
Phase	Funding Source	2024	2025	2026	2027	2028
Bridge/Roadway/Contract Maintenance	State	\$1,763,811	\$1,763,811	\$1,763,811	\$1,763,811	\$1,733,81 <sup>-</sup>
Total for Project 418106-1		\$1,763,811	\$1,763,811	\$1,763,811	\$1,763,811	\$1,733,81 <sup>,</sup>
423113-1 - CITY OF LEESBURG MOA Type of Work: ROUTINE MAINTENANCE						
Phase	Funding Source	2024	2025	2026	2027	2028
Bridge/Roadway/Contract Maintenance	State	\$132,056	\$132,056			
Total for Project 423113-1		\$132,056	\$132,056			
423790-1 - MOA W/ MASCOTTE						
Type of Work: ROUTINE MAINTENANCE						
Phase	Funding Source	2024	2025	2026	2027	2028
Bridge/Roadway/Contract Maintenance	State		\$22,560			
Total for Project 423790-1			\$22,560			



						Maintenance
425458-1 - MOA -FRUITLAND PARK						
Type of Work: ROUTINE MAINTENANCE	E					
Phase	Funding Source	2024	2025	2026	2027	2028
Bridge/Roadway/Contract Maintenance	State	2024	\$100.000	2020	2021	\$100.000
Total for Project 425458-1			\$100,000			\$100,000
429176-2 - DRAINAGE REPAIR						
Type of Work: ROUTINE MAINTENANCE	E					
Phase	Funding Source	2024	2025	2026	2027	2028
Bridge/Roadway/Contract Maintenance	State	\$300,000				
Total for Project 429176-2		\$300,000				
439168-1 - WEKIVA TOLL FACILITIES	MAINTENANCE					
Type of Work: TOLL PLAZA						
	Funding Source	2024	2025	2026	2027	2028
Phase	Funding Source Toll/Turnpike	<b>2024</b> \$9,845	<b>2025</b> \$9,845	<b>2026</b> \$8,845	<b>2027</b> \$5,016	<b>2028</b> \$5,016
Type of Work: TOLL PLAZA Phase Bridge/Roadway/Contract Maintenance Total for Project 439168-1	V					
Phase Bridge/Roadway/Contract Maintenance	Toll/Turnpike	\$9,845	\$9,845	\$8,845	\$5,016	\$5,016
Phase Bridge/Roadway/Contract Maintenance Total for Project 439168-1 451640-1 - FANS FOR SHOP Type of Work: FIXED CAPITAL OUTLAY Phase	Toll/Turnpike	\$9,845	\$9,845 <b>\$9,845</b> 2025	\$8,845	\$5,016	\$5,016
Phase Bridge/Roadway/Contract Maintenance Total for Project 439168-1 451640-1 - FANS FOR SHOP Type of Work: FIXED CAPITAL OUTLAY	Toll/Turnpike	\$9,845 <b>\$9,845</b>	\$9,845 <b>\$9,845</b>	\$8,845 <b>\$8,845</b>	\$5,016 <b>\$5,016</b>	\$5,016 <b>\$5,016</b>



#### LAKE COUNTY

Miscellaneous

#### **422570-3 - SOUTH LAKE TRAIL PH IIIB FROM 2ND ST TO SILVER EAGLE RD** Type of Work: BIKE PATH/TRAIL

Phase	Funding Source	2024	2025	2026	2027	2028
Construction	Federal			\$2,515,477		
Right of Way	Federal	\$548,424				
	State	\$50,000	\$23,273			
Total for Project 422570-3		\$598,424	\$23,273	\$2,515,477		

#### **451415-1 - SR 40 FROM SR 35 TO VOLUSIA COUNTY LINE ITS SAFETY DEPLOYMENT** Type of Work: ITS COMMUNICATION SYSTEM

Phase	Funding Source	2024	2025	2026	2027	2028
Construction	State		\$4,743,323			
Preliminary Engineering	State	\$589,100				
Total for Project 451415-1		\$589,100	\$4,743,323			

#### 452186-5 - US-27/US-441 (FRUITLAND PARK) "GAP" 24 - EV DCFCS (PHASE II) Type of Work: ELECTRIC VEHICLE CHARGING

Phase	Funding Source	2024	2025	2026	2027	2028
Capital	Federal	\$900,000				
Operations	Federal		\$1,500,000			
Total for Project 452186-5		\$900,000	\$1,500,000			





LAKE COUNTY		LAKE COUNTY							
	ER URBAN AREA FY 2022/2023-2023/20	24 UPWP							
Type of Work: TRANSPO	RTATION PLANNING								
Phase	Funding Source	2024	2025	2026	2027	202			
Planning	Federal	\$853,430							
Total for Project 439329	-4	\$853,430							
ype of Work: TRANSPO Phase Planning	Funding Source Federal	26 UPWP 2024	<b>2025</b> \$864,351 <b>\$864,351</b>	<b>2026</b> \$875,490 <b>\$875,490</b>	2027	202			
Type of Work: TRANSPO Phase Planning Total for Project 439329	RTATION PLANNING Funding Source Federal -5	2024			2027	20:			
Type of Work: TRANSPO Phase Planning Total for Project 439329	RTATION PLANNING Funding Source Federal -5 ER URBAN AREA FY 2026/2027-2027/20	2024	\$864,351	\$875,490	2027	202			
Type of Work: TRANSPO Phase Planning Total for Project 439329 439329-6 - LAKE SUMTE	RTATION PLANNING Funding Source Federal -5 ER URBAN AREA FY 2026/2027-2027/20	2024	\$864,351	\$875,490	2027	202			

\$875,490

\$875,490



Total for Project 439329-6

LAKE COUNTY						Turnpike
435785-1 - WIDEN TPK- ORANG	GE/LAKE C/L - MINNEOLA (274-279	9.2) (4TO8 LNS)				
Type of Work: ADD LANES & RE	CONSTRUCT					
Phase	Funding Source	2024	2025	2026	2027	2028
Construction	Toll/Turnpike		\$529,000			
Total for Project 435785-1			\$529,000			
435786-1 - WIDEN TPK(SR91)- I	MINNEOLA INTCHG TO OBRIEN R	D (MP279.2-285.8)(4 <sup>-</sup>	ro8lns)			
Type of Work: ADD LANES & RE	CONSTRUCT		·			
Phase	Funding Source	2024	2025	2026	2027	2028

Phase	Funding Source	2024	2025	2026	2027	2028
Construction	Toll/Turnpike	\$2,610,000		\$545,000		
Total for Project 435786-1		\$2,610,000		\$545,000		

#### 435786-3 - WIDEN TPK(SR91) - OBRIEN RD TO US27 (MP 285.9-289.6) (4TO8 LNS)

Type of Work: ADD LANES & RECONSTRUCT

Phase	Funding Source	2024	2025	2026	2027	2028
Construction	Toll/Turnpike			\$137,890,300		\$1,690,000
Preliminary Engineering	Toll/Turnpike		\$900,000			
Right of Way	Toll/Turnpike	\$3,379,262	\$499,744	\$177,400		
Total for Project 435786-3		\$3,379,262	\$1,399,744	\$138,067,700		\$1,690,000

#### 435787-1 - WIDEN TPK- US27 TO CR470 INTCHNG (MP289.3 - 297.3)(4T08LNS)(LAKE CNTY)

Type of Work: ADD LANES & RECONSTRUCT

Phase	Funding Source	2024	2025	2026	2027	2028
Construction	Toll/Turnpike					\$330,592,464
Environmental	Toll/Turnpike					\$3,225,000
Preliminary Engineering	Toll/Turnpike	\$19,925,347			\$1,200,000	
Railroad & Utilities	Toll/Turnpike				\$25,000	
Right of Way	Toll/Turnpike			\$4,442,468		
Total for Project 435787-1		\$19,925,347		\$4,442,468	\$1,225,000	\$333,817,464

#### 435788-2 - WIDEN TPK FROM CR470 INTCHG TO LAKE/SUMTER C/L(MP297.3-297.9)(4TO8LNS)

Type of Work: ADD LANES & RECONSTRUCT

Phase	Funding Source	2024	2025	2026	2027	2028
Preliminary Engineering	Toll/Turnpike		\$835,204	\$90,000		
Right of Way	Toll/Turnpike			\$520,910		
Total for Project 435788-2			\$835,204	\$610,910		



#### LAKE COUNTY

Turnpike

#### 452106-1 - TPK (SR91) & US27 LEESBURG SOUTH INTCHG IMPROVEMENTS (MP 285) Type of Work: INTERCHANGE IMPROVEMENT

Phase	Funding Source	2024	2025	2026	2027	2028
Construction	Toll/Turnpike			\$6,317,127		
Environmental	Toll/Turnpike		\$1,500,000			
Preliminary Engineering	Toll/Turnpike	\$650,000				
Right of Way	Toll/Turnpike		\$1,000,000			
Total for Project 452106-1		\$650,000	\$2,500,000	\$6,317,127		



DISTRICT 5



### TENTATIVE WORK PROGRAM PUBLIC HEARING REPORT

FISCAL YEAR 2024 TO FISCAL YEAR 2028

SUMMARY REPORT - SUMTER COUNTY

AS OF 11/17/2022-10:33 AM SUBJECT TO CHANGE

FLORIDA DEPARTMENT OF TRANSPORTATION DISTRICT 5 PROJECTS FUNDED JULY 1, 2023 TO JUNE 30, 2028 VISIT US AT WWW.FDOT.GOV/WPPH/DISTRICT5 SUMTER COUNTY Freight Logistics And Passenger Operations Program: Transit

#### 442461-1 - SUMTER-SECTION 5311 RURAL TRANSPORTATION

Type of Work: OPERATING/ADMIN. ASSISTANCE

Phase	Funding Source	2024	2025	2026	2027	2028
Operations	Federal	\$350,025	\$360,525	\$371,341	\$382,528	
	Local	\$350,025	\$360,525	\$371,341	\$382,528	
Total for Project 442461-1		\$700,050	\$721,050	\$742,682	\$765,056	



#### SUMTER COUNTY

#### Highways

#### 430132-1 - SR 35 (US 301) FROM CR 470 TO SR 44

Type of Work: ADD LANES & RECONSTRUCT

Phase	Funding Source	2024	2025	2026	2027	2028
Construction	Federal		\$4,278,737	\$2,782,479		
Right of Way	Local	\$5,700,000				
Construction	State		\$66,825,344	\$403,300		
Preliminary Engineering	State		\$882,500	\$6,152,500		
Railroad & Utilities	State		\$1,795,955	\$2,507,000		
Right of Way	State	\$46,000,000				
Total for Project 430132-1		\$51,700,000	\$73,782,536	\$11,845,279		

#### 430132-2 - SR 35 (US 301) FROM CR 470 TO SR 44

Type of Work: ADD LANES & RECONSTRUCT

Phase	Funding Source	2024	2025	2026	2027	2028
Construction	State			\$45,856,954		
Total for Project 430132-2				\$45,856,954		

#### 438562-2 - I-75 (SR 93) SUMTER COUNTY NORTHBOUND REST AREA

Type of Work: REST AREA

Phase	Funding Source	2024	2025	2026	2027	2028
Construction	State	\$18,654,399				
Total for Project 438562-2		\$18,654,399				

#### 445295-1 - SR 471 FROM CR 478A TO SR 35/US 301

Type of Work: RESURFACING

Phase	Funding Source	2024	2025	2026	2027	2028
Construction	Federal			\$6,588,595		
Preliminary Engineering	Federal	\$1,250,000				
Construction	State			\$3,958,350		
Preliminary Engineering	State	\$10,000				
Total for Project 445295-1		\$1,260,000		\$10,546,945		

#### 447385-1 - CR-470 FROM CR-414 TO CR-485

Type of Work: RESURFACING

Phase	Funding Source	2024	2025	2026	2027	2028
Construction	Local		\$637,675			
	State		\$1,847,525			
Total for Project 447385-1			\$2,485,200			



SUMTER COUNTY						Highways
447408-1 - THE VILLAGES COM	UNITY RESURFACING					
Type of Work: RESURFACING						
Phase	Funding Source	2024	2025	2026	2027	2028
Construction	Local			\$134,284		
	State			\$1,918,002		
Total for Project 447408-1				\$2,052,286		
147408-2 - VILLAGES DESLIDEA						
Type of Work: RESURFACING Phase Construction	CING & PREVENTATIVE MAINT Funding Source Local State	ENANCE PHASE II 2024	<b>2025</b> \$3,783,427 \$485,609	2026	2027	2028
Type of Work: RESURFACING Phase Construction	Funding Source		\$3,783,427	2026	2027	202
447408-2 - VILLAGES RESURFAC Type of Work: RESURFACING Phase Construction Total for Project 447408-2 447409-1 - SUMTER COUNTY BR Type of Work: BRIDGE-REPAIR/R	Funding Source Local State NDGES 184000, 184002, 184052	2024	\$3,783,427 \$485,609 <b>\$4,269,036</b>	2026	2027	202
Type of Work: RESURFACING Phase Construction Total for Project 447408-2 447409-1 - SUMTER COUNTY BR Type of Work: BRIDGE-REPAIR/R	Funding Source Local State NDGES 184000, 184002, 184052	2024	\$3,783,427 \$485,609 <b>\$4,269,036</b>	2026	2027	
Type of Work: RESURFACING Phase Construction Total for Project 447408-2 447409-1 - SUMTER COUNTY BR Type of Work: BRIDGE-REPAIR/R Phase	Funding Source Local State RIDGES 184000, 184002, 184052 EHABILITATION	2024 ,184055 AND 184067 F	\$3,783,427 \$485,609 <b>\$4,269,036</b> REHAB			
Type of Work: RESURFACING Phase Construction Total for Project 447408-2 447409-1 - SUMTER COUNTY BR	Funding Source Local State IDGES 184000, 184002, 184052 EHABILITATION Funding Source	2024 ,184055 AND 184067 F 2024	\$3,783,427 \$485,609 <b>\$4,269,036</b> REHAB			2028

#### 447931-1 - MARSH BEND TRAIL/CR 501 FROM NORTH OF CR 470 TO SOUTH OF CORBIN TRAIL

Type of Work: WIDEN/RESURFACE EXIST LANES

Phase	Funding Source	2024	2025	2026	2027	2028
Construction	Local	\$686,800				
	State	\$1,218,600				
Total for Project 447931-1		\$1,905,400				

#### 448377-1 - I-75/SR-93 FROM SR-44 TO THE MARION COUNTY LINE

Type of Work: RESURFACING

Phase	Funding Source	2024	2025	2026	2027	2028
Construction	Federal			\$26,150,452		
Preliminary Engineering	Federal	\$1,100,000				
Construction	State			\$103,816		
Preliminary Engineering	State	\$55,000				
Total for Project 448377-1		\$1,155,000		\$26,254,268		

#### 449234-1 - CR 466 AT CR 475 ROUNDABOUT

Type of Work: ROUNDABOUT

Phase	Funding Source	2024	2025	2026	2027	2028
Construction	Federal		\$1,767,190			
Total for Project 449234-1			\$1,767,190			



SUMTER COUNTY						Highways		
<b>450635-1 - SR48/SR475 FROM BELT AVENUE TO NOBLE ROAD</b> Type of Work: RESURFACING								
Phase	Funding Source	2024	2025	2026	2027	2028		
Construction	Federal			\$82,438				
Preliminary Engineering	Federal	\$300,000						
Construction	State			\$607,053				
Preliminary Engineering	State	\$10,000						
Total for Project 450635-1		\$310,000		\$689,491				

#### 450772-1 - SR-50/SR-471 FROM WEST OF CR-739 TO EAST OF SR-471/TARRYTOWN RD

Type of Work: RESURFACING

Phase	Funding Source	2024	2025	2026	2027	2028
Construction	Federal			\$103,170		
Preliminary Engineering	Federal	\$300,000				
Construction	State			\$779,815		
Preliminary Engineering	State	\$10,000				
Total for Project 450772-1		\$310,000		\$882,985		

#### 451313-1 - SR 35 (US 301) FROM LION ST TO E KENTUCKY AVE COMPLETE STREETS

Type of Work: URBAN CORRIDOR IMPROVEMENTS

Phase	Funding Source	2024	2025	2026	2027	2028
Preliminary Engineering	Federal	\$2,007,154				
	State	\$10,000				
Total for Project 451313-1		\$2,017,154				

#### 451322-1 - COUNTY RD 48 FROM COUNTY RD 469 TO LAKE/SUMTER COUNTY LINE

Type of Work: WIDEN/RESURFACE EXIST LANES

Phase	Funding Source	2024	2025	2026	2027	2028
Preliminary Engineering	Federal	\$1,626,041				
Total for Project 451322-1		\$1,626,041				

SUMTER COUNTY						Maintenance
413615-2 - LIGHTING AGREEMENTS						
Type of Work: LIGHTING						
Phase	Funding Source	2024	2025	2026	2027	2028
Bridge/Roadway/Contract Maintenance	State	\$42,500	\$43,776	\$44,150	\$46,440	
Total for Project 413615-2		\$42,500	\$43,776	\$44,150	\$46,440	
418111-1 - SUMTER PRIMARY IN-HOU Type of Work: ROUTINE MAINTENANCI						
Phase	Funding Source	2024	2025	2026	2027	2028
Bridge/Roadway/Contract Maintenance	State	\$361,211	\$361,211	\$361,211	\$361,211	\$361,211
Total for Project 418111-1		\$361,211	\$361,211	\$361,211	\$361,211	\$361,211
427194-1 - MOA W/WILDWOOD Type of Work: ROUTINE MAINTENANCI						
Phase	- Funding Source	2024	2025	2026	2027	2028
Bridge/Roadway/Contract Maintenance	State	2024	\$40,323	2020	2021	2020
Total for Project 427194-1			\$40,323			
446247-1 - ASSET MAINTENANCE - SL Type of Work: ROUTINE MAINTENANCE						
Phase	Funding Source	2024	2025	2026	2027	2028
	-					
Bridge/Roadway/Contract Maintenance	State	\$1,450,846	\$2,565,192	\$2,565,192	\$2,465,192	\$565,192



#### SUMTER COUNTY

#### 435788-1 - WIDEN TPK- LAKE/SUMTER C/L TO US301 INTCHG (MP297.9-304.5)

Type of Work: ADD LANES & RECONSTRUCT

Phase	Funding Source	2024	2025	2026	2027	2028
Preliminary Engineering	Toll/Turnpike		\$15,029,605			
Railroad & Utilities	Toll/Turnpike		\$50,000		\$4,000,000	
Right of Way	Toll/Turnpike			\$4,986,148		
Total for Project 435788-1			\$15,079,605	\$4,986,148	\$4,000,000	

#### 435789-1 - WIDEN TPK(SR91) US301 INTCHG TO I-75 INTCHG (MP304.5-308.9) Type of Work: ADD LANES & RECONSTRUCT

Phase	Funding Source	2024	2025	2026	2027	2028
Preliminary Engineering	Toll/Turnpike			\$4,538,759		
Right of Way	Toll/Turnpike					\$1,693,950
Total for Project 435789-1				\$4,538,759		\$1,693,950



Turnpike



### DISTRICT FIVE PROJECT OVERVIEW

FLORIDA'S TURNPIKE

In FY 2022 and FY 2023, Florida's Turnpike Enterprise continued or initiated funding construction of various transportation infrastructure improvements in FDOT District Five, totaling over \$363 million. Major projects include:

Pr	oject Type	Facility	Location	FPN
	Interchange	Turnpike Mainline / SR 91	SR 429 (MP 267A)	439457-7
	Interchange	Turnpike Mainline / SR 91	bike Mainline / SR 91 Kissimmee Park Road (MP 240)	
	Interchange	Turnpike Mainline / SR 91	US 27 / SR 19 (North) (MP 289)	435786-2
	Interchange	Turnpike Mainline / SR 91	Wildwood / US 301 (MP 304)	451222-1
P 	Partnership / Interchange	Western Beltway / SR 429	I-4 (MP 0)	444329-1
R	Resurfacing	Turnpike Mainline / SR 91	SR 408 (MP 265), SR 429 (MP 267A), Ocoee / SR 50 (MP 267B) Interchanges	439457-2,-4
R	Resurfacing	Turnpike Mainline / SR 91	MP 190.5 to MP198.5	440700-1,-2
R	Resurfacing	Turnpike Mainline / SR 91	MP 198.5 to MP 207.0	441719-1,-2
R	Resurfacing	Turnpike Mainline / SR 91	MP 265.3 to MP 269.4	439457-5,-6
R	Resurfacing	Turnpike Mainline / SR 91	MP 289.3 to MP 308.9	440295-1,-2 441717-1,-2
R	Resurfacing	Western Beltway / SR 429	MP 1 to MP 11	440289-1,-2 440290-1,-2
R	Resurfacing	Seminole Expressway / SR 417	MP 44.5 to MP 49.9	440292-1,-2
W	Add Lanes – Mainline Initiative	Turnpike Mainline / SR 91	Winter Garden / Clermont / SR 50 to O'Brien Road (MP 272.9 to MP 285.8)	435784-1 435785-1 435786-1

Florida's Turnpike Enterprise continues to make significant project investments in FDOT District Five. In FY 2024 through FY 2028, Turnpike projects with construction funding total over \$2.0 billion within Lake, Orange, Osceola, Seminole, and Brevard Counties.

The following summarizes project phase information that is referenced in subsequent project tables.

Phase
-------

Phase		Funding Code
ENV	Environmental	C2, C8
PE	Preliminary Engineering	31, 32
ROW	Right of Way	41, 43, 45, 4B
RRU	Railroad and Utilities	56, 57
CST	Construction	52, 53, 54, 58, 61, 62
DSB	Design Build	52, 53, 54, 58, 61, 62

### Summary of Major Project Funding by Project Type

The table below summarizes the funding programmed for the major Turnpike projects in the Tentative Five-Year Work Program (FY 2024 through FY 2028) that are located in FDOT District Five.

Drojaat Tyrna		5 Year Total				
Project Type	FY 2024	FY 2025	FY 2026	FY 2027	FY 2028	5 fear Iolar
Add Lanes & Reconstruction	\$780,798,000	\$10,223,000	\$240,036,000	\$1,225,000	\$335,508,000	\$1,367,790,000
New Interchange	\$130,432,000	\$28,951,000	\$2,419,000	\$54,569,000	\$0	\$216,371,000
Interchange Improvements	\$16,982,000	\$27,775,000	\$15,814,000	\$11,810,000	\$228,492,000	\$300,873,000
Resurfacing	\$22,436,000	\$26,357,000	\$0	\$0	\$0	\$48,793,000
Other	\$27,023,000	\$99,000	\$19,064,000	\$50,000	\$0	\$46,236,000
Total	\$977,671,000	\$93,405,000	\$277,333,000	\$67,654,000	\$564,000,000	\$1,980,063,000

### Summary of Major Projects by County

FLORIDA'S TURNPIKE

The major Turnpike project expenditures by county in the Tentative Five-Year Work Program are shown in the following table.

County		E Voor Totol				
County	FY 2024	FY 2025	FY 2026	FY 2027	FY 2028	5 Year Total
Lake	\$23,954,000	\$3,900,000	\$148,826,000	\$1,225,000	\$335,508,000	\$513,413,000
Orange	\$147,218,000	\$59,055,000	\$11,916,000	\$66,379,000	\$228,492,000	\$513,060,000
Osceola	\$508,338,000	\$18,470,000	\$116,591,000	\$50,000	\$0	\$643,449,000
Seminole	\$271,138,000	\$11,980,000	\$0	\$0	\$0	\$283,118,000
Orange / Brevard	\$27,023,000	\$0	\$0	\$0	\$0	\$27,023,000
Total	\$977,671,000	\$93,405,000	\$277,333,000	\$67,654,000	\$564,000,000	\$1,980,063,000

### Lake County Projects



FLORIDA'S

TURNPIKE

## Interchange Improvements on the Turnpike Mainline / SR 91 at US 27 / SR 19 (South) (MP 285)

#### FPN: 452106-1

The project improves the interchange at US 27 / SR 19 (South) by providing additional turn lanes at the ramp terminal intersection. The proposed improvements will provide additional storage lengths, signing and pavement markings, and signalization upgrades.

Phase		5 Year Total				
Phase	FY 2024	FY 2025	FY 2026	FY 2027	FY 2028	5 real lotal
ENV	\$0	\$1,500,000	\$0	\$0	\$0	\$1,500,000
PE	\$650,000	\$0	\$0	\$0	\$0	\$650,000
ROW	\$0	\$1,000,000	\$0	\$0	\$0	\$1,000,000
CST	\$0	\$0	\$6,317,000	\$0	\$0	\$6,317,000
Total	\$650,000	\$2,500,000	\$6,317,000	\$0	\$0	\$9,467,000

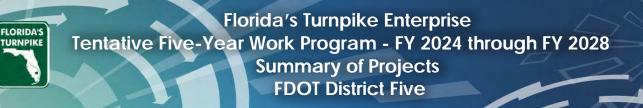


# Widen the Turnpike Mainline / SR 91 from O'Brien Road (MP 285.9) to US 27 / SR 19 (North) (MP 289.6) FPN: 435786-3

The project widens a segment of the Turnpike Mainline / SR 91 from O'Brien Road to US 27 / SR 19 (North). The widening will increase the number of travel lanes from four to eight. Work includes pavement widening, milling and resurfacing, maintenance of traffic plan, new stormwater treatment facilities, new bridge structures (O'Brien Road and US 27 / SR 19 (North)), new ramp tolling sites, signing and pavement marking improvements, signals, lighting, communications, right-of-way acquisition, and interchange improvements at US 27 / SR 19 (North) (MP 289).

Dhase			Fiscal Year			E Voor Totol
Phase	FY 2024	FY 2025	FY 2026	FY 2027	FY 2028	5 Year Total
PE	\$0	\$900,000	\$0	\$0	\$0	\$900,000
ROW	\$3,379,000	\$500,000	\$177,000	\$0	\$0	\$4,056,000
CST	\$0	\$0	\$137,890,000	\$0	\$1,690,000	\$139,580,000
Total	\$3,379,000	\$1,400,000	\$138,067,000	\$0	\$1,690,000	\$144,536,000

- Partnership Project
   Resurfacing Project
   Add Lanes Project
- Add Lanes Project Mainline Initiative
   Transportation Systems Management and Operations (TSM&O) Project
- 3 As of November 22, 2022





# Widen the Turnpike Mainline / SR 91 from US 27 / SR 19 (North) (MP 289.3) to Leesburg / CR 470 (MP 297.3) FPN: 435787-1

The project widens a segment of the Turnpike Mainline / SR 91 from US 27 / SR 19 (North) to Leesburg / CR 470. The widening will increase the number of travel lanes from four to eight. Work includes pavement widening, milling and resurfacing, maintenance of traffic plan, new stormwater treatment facilities, new bridge structures, new ramp tolling sites, signing, pavement marking improvements, signals, lighting, communications, and right-of-way acquisition.

Phase		E Voor Totol				
Phase	FY 2024	FY 2025	FY 2026	FY 2027	FY 2028	5 Year Total
ENV	\$0	\$0	\$0	\$0	\$3,225,000	\$3,225,000
PE	\$19,925,000	\$0	\$0	\$1,200,000	\$0	\$21,125,000
ROW	\$0	\$0	\$4,442,000	\$0	\$0	\$4,442,000
RRU	\$0	\$0	\$0	\$25,000	\$0	\$25,000
CST	\$0	\$0	\$0	\$0	\$330,593,000	\$330,593,000
Total	\$19,925,000	\$0	\$4,442,000	\$1,225,000	\$333,818,000	\$359,410,000

### **Orange County Projects**



Construct New Interchange on the Turnpike Mainline / SR 91 at Taft Vineland Road (MP 253)

### FPN: 444980-1

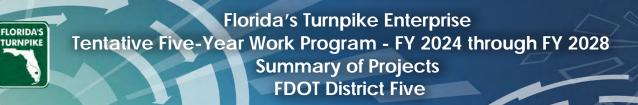
The project constructs a new interchange on the Turnpike Mainline / SR 91 at Taft Vineland Road. Access will be provided to/from the south. The Turnpike Mainline / SR 91 northbound exit ramp will intersect Taft Vineland Road at Bachman Road. The intersection will be widened to include an additional left turn lane from eastbound Taft Vineland Road onto northbound Bachman Road. Access to/from the north will be constructed as part of the future Orlando South Ultimate Interchange Phase 2 project. The project includes partial reconstruction of Taft Vineland Road approaching the Turnpike Mainline / SR 91 overpass, to tie into the proposed improvements being implemented by Orange County. The project also includes the construction of a new Turnpike Tandem Truck Parking facility. The new interchange will improve access to the industrial areas along Taft Vineland Road and reduce traffic congestion on US 17/92/441.

Phase			Fiscal Year			E Voor Totol
Phase	FY 2024	FY 2025	FY 2026	FY 2027	FY 2028	5 Year Total
ENV	\$0	\$0	\$0	\$560,000	\$0	\$560,000
PE	\$2,756,000	\$0	\$0	\$0	\$0	\$2,756,000
ROW	\$11,140,000	\$27,076,000	\$309,000	\$0	\$0	\$38,525,000
RRU	\$5,250,000	\$1,875,000	\$0	\$0	\$0	\$7,125,000
CST	\$0	\$0	\$0	\$54,009,000	\$0	\$54,009,000
Total	\$19,146,000	\$28,951,000	\$309,000	\$54,569,000	\$0	\$102,975,000

Interchange Project

- New Road Construction Project
- Other Turnpike Project
- Partnership Project
   Resurfacing Project
   Add Lanes Project

 Add Lanes Project - Mainline Initiative
 Transportation Systems Management and Operations (TSM&O) Project





Interchange Improvements on the Turnpike Mainline / SR 91 at the Beachline West Expressway / SR 528 and US 17/92/441 (MP 254) (Orlando South Ultimate Interchange – Phase 1) FPN: 438547-2

The project reconstructs the interchange at Turnpike Mainline / SR 91, Beachline West Expressway / SR 528, and US 17/92/441. It provides a direct connection between the Turnpike Mainline / SR 91 at the Beachline West Expressway / SR 528 and improves ramp connectivity to US 17/92/441. The project will enhance connectivity, provide long-term mobility options, address future traffic needs, and enhance access for emergency responders and during hurricane evacuations.

Phase		5 Year Total				
Phase	FY 2024	FY 2025	FY 2026	FY 2027	FY 2028	5 real lotal
ENV	\$450,000	\$0	\$0	\$10,000	\$1,000,000	\$1,460,000
PE	\$0	\$750,000	\$0	\$0	\$0	\$750,000
ROW	\$10,000,000	\$5,881,000	\$43,000	\$0	\$0	\$15,924,000
RRU	\$0	\$0	\$0	\$11,500,000	\$0	\$11,500,000
CST	\$0	\$0	\$0	\$300,000	\$227,492,000	\$227,792,000
Total	\$10,450,000	\$6,631,000	\$43,000	\$11,810,000	\$228,492,000	\$257,426,000



## Construct New Interchange on the Turnpike Mainline / SR 91 at Sand Lake Road / SR 482 (MP 257)

### FPN: 433663-1

The project constructs a new full interchange on the Turnpike Mainline / SR 91 at Sand Lake Road / SR 482. The proposed interchange will enhance connectivity, provide long-term mobility options, address existing and future traffic needs, and enhance access for emergency responders and during hurricane evacuations. Work includes the reconstruction of the Sand Lake Road / SR 482 bridges spanning over the Turnpike Mainline / SR 91, turn lane improvements at the Sand Lake Road / SR 482 and Presidents Drive intersection, and new sidewalks along both sides of Sand Lake Road / SR 482 from John Young Parkway / CR 423 to Presidents Drive.

Phase		5 Year Total				
Phase	FY 2024	FY 2025	FY 2026	FY 2027	FY 2028	5 rear lotar
ENV	\$150,000	\$0	\$0	\$0	\$0	\$150,000
RRU	\$6,064,000	\$0	\$0	\$0	\$0	\$6,064,000
CST	\$105,072,000	\$0	\$2,110,000	\$0	\$0	\$107,182,000
Total	\$111,286,000	\$0	\$2,110,000	\$0	\$0	\$113,396,000



Partnership Project
 Resurfacing Project
 Add Lanes Project

 Add Lanes Project - Mainline Initiative
 Transportation Systems Management and Operations (TSM&O) Project





#### TSM&O Interchange Improvements on the Turnpike Mainline / SR 91 at Ocoee / SR 50 (MP 267B) FPN: 452082-1

The Transportation Systems Management and Operations (TSM&O) project improves the interchange at Ocoee / SR 50 by modifying the northbound off-ramp configuration to eastbound SR 50. The project will realign the ramp to create more weaving distance between the off-ramp terminal and Marshall Farms Road, improving safety and operations.

Dhasa		5 Year Total				
Phase	FY 2024	FY 2025	FY 2026	FY 2027	FY 2028	5 Year Iotai
PE	\$1,682,000	\$0	\$0	\$0	\$0	\$1,682,000
CST	\$0	\$4,694,000	\$0	\$0	\$0	\$4,694,000
Total	\$1,682,000	\$4,694,000	\$0	\$0	\$0	\$6,376,000



### Interchange Improvements on the Beachline West Expressway / SR 528 at John Young Parkway / CR 423 (MP 3A/B) FPN: 449465-1

The project improves the interchange at John Young Parkway / CR 423 by modifying the eastbound off-ramp configuration. It also implements an additional southbound auxiliary lane along John Young Parkway / CR 423 between the ramp terminal and Central Florida Parkway. The proposed improvements will provide needed operational and safety improvements along southbound John Young Parkway / CR 423 from eastbound Beachline West Expressway / SR 528.

Dhase		E Voor Totol				
Phase	FY 2024	FY 2025	FY 2026	FY 2027	FY 2028	5 Year Total
PE	\$1,400,000	\$0	\$0	\$0	\$0	\$1,400,000
RRU	\$0	\$0	\$1,000,000	\$0	\$0	\$1,000,000
CST	\$0	\$0	\$8,454,000	\$0	\$0	\$8,454,000
Total	\$1,400,000	\$0	\$9,454,000	\$0	\$0	\$10,854,000



 Add Lanes Project - Mainline Initiative
 Transportation Systems Management and Operations (TSM&O) Project





TSM&O Interchange Improvements on the Western Beltway / SR 429 at US 192 (MP 6)

### FPN: 452116-1

The project provides Transportation Systems Management & Operations (TSM&O) interchange improvements at US 192, particularly at the southbound off-ramp and ramp terminal. The improvements include widening the southbound off-ramp to a dual exit ramp, extending the mainline auxiliary lane, adding turn lanes and storage lengths, signing and pavement markings, and signalization upgrades at the US 192 southbound ramp intersection.

Dhaca		5 Year Total				
Phase	FY 2024	FY 2025	FY 2026	FY 2027	FY 2028	5 real lotal
PE	\$1,300,000	\$0	\$0	\$0	\$0	\$1,300,000
RRU	\$1,500,000	\$0	\$0	\$0	\$0	\$1,500,000
CST	\$0	\$13,950,000	\$0	\$0	\$0	\$13,950,000
Total	\$2,800,000	\$13,950,000	\$0	\$0	\$0	\$16,750,000



## Resurface the Southern Connector Extension / SR 417 from MP 4 to MP 6 FPN: 445884-1,-2

The project resurfaces a segment of the Southern Connector Extension / SR 417 from MP 4 to MP 6. Work includes milling and resurfacing, guardrail installation, and signing and pavement marking improvements.

Dhasa		E Voor Totol				
Phase	FY 2024	FY 2025	FY 2026	FY 2027	FY 2028	5 Year Total
PE	\$454,000	\$0	\$0	\$0	\$0	\$454,000
CST	\$0	\$4,829,000	\$0	\$0	\$0	\$4,829,000
Total	\$454,000	\$4,829,000	\$0	\$0	\$0	\$5,283,000



 Add Lanes Project - Mainline Initiative
 Transportation Systems Management and Operations (TSM&O) Project

### **Orange / Brevard County Projects**



FLORIDA'S

TURNPIKE

## Intelligent Transportation Systems Improvements on the Beachline East Expressway / SR 528 from MP 31 to MP 45.7 FPN: 442876-1

The proposed improvements consist of replacing the existing intelligent transportation systems along the Beachline East Expressway / SR 528 from SR 520 to Industry Road / Clearlake Road / SR 524. A new roadway lighting system will be installed at the Industry Road / Clearlake Road / SR 524 interchange. The project spans both Orange and Brevard counties, and includes installation of fiber optic backbone, conduit, pull boxes, splice vaults, cabinets, switches, microwave detection system, dynamic message signs, roadway weather system, and closed circuit television.

Phase		E Voor Totol				
Phase	FY 2024	FY 2025	FY 2026	FY 2027	FY 2028	5 Year Total
ENV	\$1,300,000	\$0	\$0	\$0	\$0	\$1,300,000
CST	\$25,723,000	\$0	\$0	\$0	\$0	\$25,723,000
Total	\$27,023,000	\$0	\$0	\$0	\$0	\$27,023,000

### **Osceola County Projects**



### Resurface the Turnpike Mainline / SR 91 from MP 227 to MP 235 FPN: 441718-1,-2

The project resurfaces a segment of the Turnpike Mainline / SR 91 from MP 227 to MP 235. Work includes milling and resurfacing, guardrail installation, signing and pavement marking improvements.

Phase		5 Year Total				
Phase	FY 2024	FY 2025	FY 2026	FY 2027	FY 2028	5 real lotal
ENV	\$50,000	\$0	\$0	\$0	\$0	\$50,000
CST	\$19,924,000	\$0	\$0	\$0	\$0	\$19,924,000
Total	\$19,974,000	\$0	\$0	\$0	\$0	\$19,974,000



 Add Lanes Project - Mainline Initiative
 Transportation Systems Management and Operations (TSM&O) Project





### Canoe Creek Service Plaza Parking Improvements (MP 229) FPN: 443879-1

The project expands passenger car and truck parking at the Canoe Creek Service Plaza. The proposed concept will add northbound and southbound passenger car spaces, truck parking spaces, and tandem truck parking spaces. The number of additional parking spaces and other details will be confirmed during the design phase of the project. Work includes concrete pavement design, potential Turnpike Mainline / SR 91 off-ramp realignment, pond reconstruction, roadside ditch reconstruction, and lighting improvements at the plaza.

Phase		Fiscal Year					
	FY 2024	FY 2025	FY 2026	FY 2027	FY 2028	5 Year Total	
ENV	\$0	\$0	\$0	\$50,000	\$0	\$50,000	
PE	\$0	\$99,000	\$0	\$0	\$0	\$99,000	
RRU	\$0	\$0	\$110,000	\$0	\$0	\$110,000	
CST	\$0	\$0	\$18,954,000	\$0	\$0	\$18,954,000	
Total	\$0	\$99,000	\$19,064,000	\$50,000	\$0	\$19,213,000	



### Widen the Turnpike Mainline / SR 91 from MP 239 to MP 242 and Construct New Full Interchange at Nolte Road (MP 240) FPN: 441224-2,-4

The project widens a segment of the Turnpike Mainline / SR 91 from MP 239 to MP 242. The project will increase the number of travel lanes from four to eight with a closed median and provide operational and safety improvements. Work includes construction of a new full access diverging diamond interchange at Nolte Road to replace the existing Kissimmee Park Road interchange. Work also includes extending Nolte Road approximately one-half mile from its existing intersection with Old Canoe Creek Road to create this new interchange, adding dual bridges to span over the Turnpike Mainline / SR 91, as well as improvements along Old Canoe Creek Road to accommodate turning movements.

Phase		Fiscal Year						
	FY 2024	FY 2025	FY 2026	FY 2027	FY 2028	5 Year Total		
ENV	\$1,000,000	\$0	\$0	\$0	\$0	\$1,000,000		
PE	\$1,858,000	\$0	\$0	\$0	\$0	\$1,858,000		
ROW	\$27,180,000	\$0	\$0	\$0	\$0	\$27,180,000		
DSB	\$188,142,000	\$0	\$2,190,000	\$0	\$0	\$190,332,000		
Total	\$218,180,000	\$0	\$2,190,000	\$0	\$0	\$220,370,000		





 Add Lanes Project - Mainline Initiative
 Transportation Systems Management and Operations (TSM&O) Project





### Widen the Turnpike Mainline / SR 91 from Kissimmee / St Cloud / US 192/441 (South) (MP 242) to Partin Settlement Road (MP 243.5) FPN: 436194-3

The project widens a segment of the Turnpike Mainline / SR 91 from Kissimmee / St Cloud / US 192/441 (South) to Partin Settlement Road. The project will increase the number of travel lanes from four to eight. Work includes pavement widening, reconstruction, milling and resurfacing, bridge replacement, roadside safety enhancements, and interchange improvements at Kissimmee / St Cloud / US 192/441 (South) (MP 242).

Phase		Fiscal Year					
	FY 2024	FY 2025	FY 2026	FY 2027	FY 2028	5 Year Total	
ENV	\$0	\$0	\$520,000	\$0	\$0	\$520,000	
PE	\$0	\$150,000	\$0	\$0	\$0	\$150,000	
ROW	\$10,000,000	\$1,173,000	\$116,000	\$0	\$0	\$11,289,000	
RRU	\$500,000	\$7,500,000	\$0	\$0	\$0	\$8,000,000	
CST	\$0	\$0	\$88,791,000	\$0	\$0	\$88,791,000	
Total	\$10,500,000	\$8,823,000	\$89,427,000	\$0	\$0	\$108,750,000	



# Widen the Turnpike Mainline / SR 91 from Partin Settlement Road (MP 243.5) to North of Osceola Parkway (MP 249) FPN: 436194-1

The project widens a segment of the Turnpike Mainline / SR 91 from Partin Settlement Road to north of Osceola Parkway. The project will increase the number of travel lanes from four to eight. Work includes pavement widening, reconstruction, milling and resurfacing, bridge improvements / replacements, roadside safety enhancements, and interchange improvements at Osceola Parkway (MP 249).

Phase		Fiscal Year						
	FY 2024	FY 2025	FY 2026	FY 2027	FY 2028	5 Year Total		
ENV	\$2,080,000	\$0	\$0	\$0	\$0	\$2,080,000		
ROW	\$7,811,000	\$0	\$0	\$0	\$0	\$7,811,000		
RRU	\$1,500,000	\$0	\$0	\$0	\$0	\$1,500,000		
CST	\$247,409,000	\$0	\$5,910,000	\$0	\$0	\$253,319,000		
Total	\$258,800,000	\$0	\$5,910,000	\$0	\$0	\$264,710,000		

- Partnership Project
   Resurfacing Project
   Add Lanes Project
- Add Lanes Project Mainline Initiative
   Transportation Systems Management and Operations (TSM&O) Project
- 10 As of November 22, 2022





### Resurface the Southern Connector Extension / SR 417 from MP 0 to MP 4 FPN: 445883-1,-2

The project resurfaces a segment of the Southern Connector Extension / SR 417 from MP 0 to MP 4. Work includes milling and resurfacing, guardrail installation, signing and pavement marking improvements.

Phase		5 Year Total				
Phase	FY 2024	FY 2025	FY 2026	FY 2027	FY 2028	5 real lotal
PE	\$884,000	\$0	\$0	\$0	\$0	\$884,000
CST	\$0	\$9,548,000	\$0	\$0	\$0	\$9,548,000
Total	\$884,000	\$9,548,000	\$0	\$0	\$0	\$10,432,000

### **Seminole County Projects**



Widen the Seminole Expressway / SR 417 from Aloma Avenue / SR 426 (MP 38) to SR 434 (MP 44)

FPN: 417545-1

The project widens a segment of the Seminole Expressway / SR 417 from Aloma Avenue / SR 426 to SR 434. The project will increase the number of travel lanes from four to eight. Work includes pavement widening, milling and resurfacing, operational improvements, noise walls, and interchange improvements at Aloma Avenue / SR 426 (MP 38), Red Bug Lake Road (MP 41), and SR 434 (MP 44).

Dhase			Fiscal Year			E Voor Totol
Phase	FY 2024	FY 2025	FY 2026	FY 2027	FY 2028	5 Year Total
PE	\$2,140,000	\$0	\$0	\$0	\$0	\$2,140,000
RRU	\$251,000	\$0	\$0	\$0	\$0	\$251,000
DSB	\$267,623,000	\$0	\$0	\$0	\$0	\$267,623,000
Total	\$270,014,000	\$0	\$0	\$0	\$0	\$270,014,000



### Resurface the Seminole Expressway / SR 417 from MP 50 to MP 55 FPN: 449687-1,-2

The project resurfaces a segment of the Seminole Expressway / SR 417 from MP 50 to MP 55. Work includes milling and resurfacing, guardrail installation, signing and pavement marking improvements.

Phase		5 Year Total				
Phase	FY 2024	FY 2025	FY 2026	FY 2027	FY 2028	5 real lotal
PE	\$1,124,000	\$0	\$0	\$0	\$0	\$1,124,000
CST	\$0	\$11,980,000	\$0	\$0	\$0	\$11,980,000
Total	\$1,124,000	\$11,980,000	\$0	\$0	\$0	\$13,104,000

🚺 Interchange Project

- Partnership Project
  Resurfacing Project
- New Road Construction Project

   Image: Other Turnpike Project
   Image: Other Turnpike Project
  - Resurfacing Project
     Add Lanes Project
- Add Lanes Project Mainline Initiative
   Transportation Systems Management and Operations (TSM&O) Project
- 11 As of November 22, 2022



### Summary of Minor Project Funding by Project Type

FLORIDA'S TURNPIKE

Minor projects may include bridge paintings / rehabilitations, intelligent transportation systems upgrades, signing / pavement markings, guardrail / safety improvements, landscaping, and other miscellaneous types. The table below summarizes the funding programmed for minor projects along Turnpike facilities throughout FDOT District Five.

Drois et Turne							
Project Type	FY 2024	FY 2025	FY 2026	FY 2027	FY 2028	5 Year Total	
Bridge Paintings / Rehab	\$15,238,000	\$0	\$0	\$0	\$0	\$15,238,000	
Safety Improvements	\$281,000	\$4,127,000	\$0	\$0	\$0	\$4,408,000	
Service Plaza Improvements	\$1,700,000	\$0	\$0	\$0	\$0	\$1,700,000	
Miscellaneous	\$2,610,000	\$529,000	\$545,000	\$0	\$0	\$3,684,000	
Total	\$19,829,000	\$4,656,000	\$545,000	\$0	\$0	\$25,030,000	

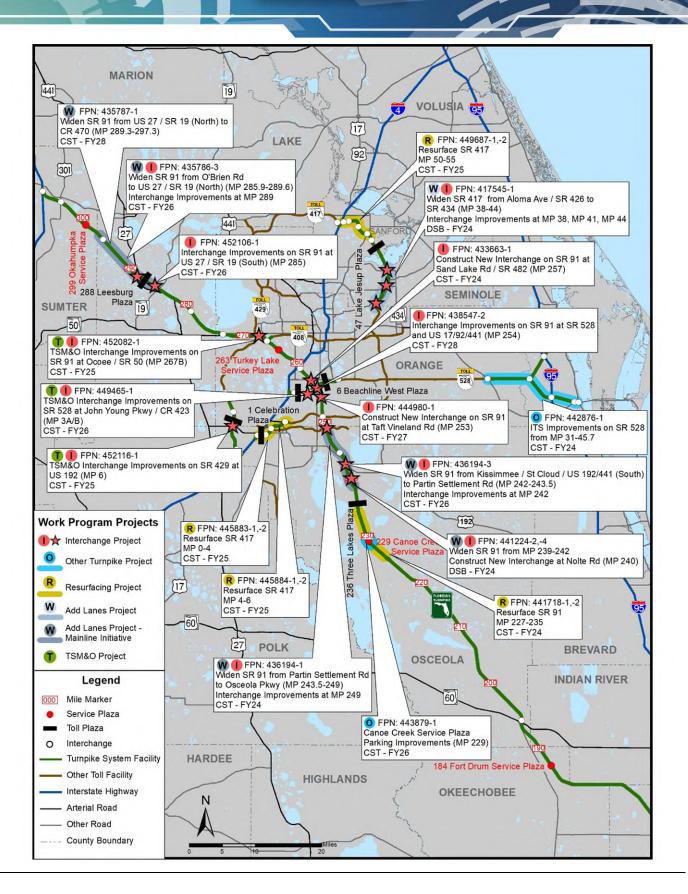
## Summary of All Project Funding with Construction in the Tentative Five-Year Work Program

Projects						
	FY 2024	FY 2025	FY 2026	FY 2027	FY 2028	5 Year Total
Minor Projects Total	\$19,829,000	\$4,656,000	\$545,000	\$0	\$0	\$25,030,000
Major Projects Total	\$977,671,000	\$93,405,000	\$277,333,000	\$67,654,000	\$564,000,000	\$1,980,063,000
Total	\$997,500,000	\$98,061,000	\$277,878,000	\$67,654,000	\$564,000,000	\$2,005,093,000

Florida's Turnpike Enterprise Tentative Five-Year Work Program - FY 2024 through FY 2028 Summary of Projects FDOT District Five

FLORIDA'S

TURNPIKE





## Project Development and Environment (PDE), Preliminary Engineering (PE), and / or Right of Way (ROW) Projects

The table below provides a summary of the projects in FDOT District Five that have funding for Project Development and Environment (PDE – Phase 22), Preliminary Engineering (PE – Phase 32), and / or Right of Way (ROW – Phase 43), but are not currently funded for construction in the Tentative Five-Year Work Program (FY 2024 through FY 2028). The projects listed below are not included in the previous funding tables or map. New roadway projects, such as the Poinciana Parkway Extension Connector (FPN 446581), are subject to a test of economic feasibility, according to Florida Statutes.

FPN	County	Pr	oject Type	Location / Limits	Phase	FY	Funding
423374-3	Osceola	W	Add Lanes Mainline Initiative	Widen Turnpike Mainline / SR 91 from North of Yeehaw Junction / US 441 / SR 60 to Kissimmee Park Road (MP 193 to MP 238.5)	PDE	2024	\$4,150,000
441224-3	Osceola	W	Add Lanes Mainline Initiative	Widen Turnpike Mainline / SR 91 from MP 238.2 to MP 239.4	PE	2028	\$5,211,000
444006-1	Orange	W	Add Lanes	Widen Turnpike Mainline / SR 91 from South of Sand Lake Road / SR 482 to South of SR 408 (MP 257 to MP 263)	PDE	2025	\$4,200,000
446579-1	ange 🛞		Widen Turnpike Mainline / SR 91 from	PE	2024	\$13,600,000	
452081-1	Orange	VV	Add Lanes	SR 408 to Western Beltway / SR 429 (MP 265 to MP 267A)	ROW	2025	\$39,800,000
446582-1	Orange		Interchange	Interchange Improvements on the Turnpike Mainline / SR 91 at Winter Garden / Clermont / SR 50 (MP 272)	PE	2027	\$3,414,000
425700.0		.ake 👿	Add Lanes Mainline Initiative	Widen Turnpike Mainline / SR 91 from CR 470 to Lake / Sumter County Line (MP 297.3 to MP 297.9)	PE	2025-26	\$925,000
435788-2 Lake	Lake				ROW	2026	\$521,000
435788-1 Sumter	er W	Add Lanes Mainline	Widen Turnpike Mainline / SR 91 from Lake / Sumter County Line to	PE	2025	\$15,030,000	
	••••••		Initiative	Wildwood / US 301 (MP 297.9 to MP 304.5)	ROW	2026	\$4,603,000
435789-1 Sumter		Add Lanes	Widen Turnpike Mainline / SR 91 from	PE	2026	\$4,539,000	
	Sumter	ter W	VV	Mainline Initiative	Wildwood / US 301 to I-75 (MP 304.5 to MP 308.9)	ROW	2028
446581-3 446581-4 Osceola	Occoola	Osceola	New Road Construction	Construct Poinciana Parkway Extension Connector from CR 532 to I-4 / SR 429	PE	2024	\$71,600,000
			(Includes System-to-System Interchange Improvements / Full Access to / from I-4 / SR 429)	ROW	2024-26	\$82,427,000	
452117-1	Osceola		Interchange	New Interchange on Western Beltway / SR 429 at Livingston Road (MP 3.5 to MP 4.5)	ROW	2024	\$9,000,000
452120-1 Ora		Orange W	20	Widen Western Beltway / SR 429 from North of US 192 to Disney World /	PE	2024	\$4,800,000
	Orange		range W Add Lanes	Hartzog Road / Western Way (MP 6 to MP 8)	ROW	2025	\$500,000

Florida's Turnpike Enterprise Tentative Five-Year Work Program - FY 2024 through FY 2028 Summary of Projects FDOT District Five

FLORIDA'S TURNPIKE



FPN	County	Project Type		Location / Limits	Phase	FY	Funding
452121-1	Orange	3	Add Lanes	Widen Western Beltway / SR 429 from North of Disney World / Hartzog Road / Western Way to Seidel Road (MP 8 to MP 11)	PE	2024	\$6,000,000
444979-1	Orange		Interchange	New Interchange on Beachline West Expressway / SR 528 at MP 6	PE	2027	\$7,266,000
437952-1 Seminole	Sominolo	ole	Add Lanes	Widen Seminole Expressway / SR 417 from SR 434 to North of Lake Mary	PE	2024	\$12,903,000
	Serrinole			Boulevard / CR 427 (MP 44 to MP 49.4)	ROW	2025	\$879,000
437953-1	Seminole	8	Add Lanes	Widen Seminole Expressway / SR 417 from North of Lake Mary Boulevard / CR 427 to North of Rinehart Road (MP 49.4 to MP 55.1)	PE	2028	\$11,072,000
452109-1	Brevard	0	ITS / Safety	SR 407 Safety and ITS Improvements	PE	2024	\$800,000